
#### **York Region Rapid Transit Corporation**



YRRTC's 2016 Annual Report I June 29, 2017 Mary-Frances Turner, President Presentation to Regional Council



#### **2016 Annual Report: Overview**



- The report highlights YRRTC's:
  - strategic mandate
  - governance structure
  - awards
  - recognition
  - 2016 achievements
  - year-end financials
  - procurement activities



#### **Overview of York Region Rapid Transit Corp.**

#### **YRRTC** mission

Our mission is to design and deliver an exceptional rapid transit system attracting, moving and connecting people to York Region's urban centres and destinations.



#### YRRTC – a wholly-owned subsidiary of York Region. The Board of Directors comprises of:



Chairman of the Board Frank Scarpitti Mayor Markham



Vice-Chairman of the Board Maurizio Bevilacqua Mayor Vaughan



**Director & CEO** Wayne Emmerson Chairman and CEO The Regional Municipality



Director Dave Barrow Mayor **Richmond Hill** 

**Executive Management Team** 



Director Tony Van Bynen Mayor Newmarket



Director Jim Jones Regional Councillor Markham



Director Vito Spatafora Regional Councillor **Richmond Hill** 





President Mary-Frances Turner



of York

**Chief Financial** Officer and Treasurer Michael Cheong



Chief Engineer Paul May





Design Chief, Infrastructure and Development Raj Mohabeer

Chief



Officer Dale Albers



Reference: page 13

#### Mandate



- YRRTC is responsible for planning, design and construction of York Region's rapid transit network
- Expertise lies in project management:
  - design
  - engineering
  - procurement
  - financial management
  - community relations



## **A Track Record of Success**

#### Innovation

 VivaNext projects start and finish with innovation

#### **Partnerships**

 YRRTC has worked extensively with different partnership models, multiple levels of government and a variety of public and private stakeholders

#### **Project Management**

 Each project is managed with careful attention to timelines, budgets, quality and responsiveness to the community





## **Awards and Recognition**

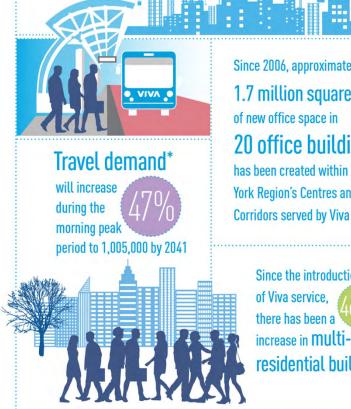


. . . . . . . . . .

Reference: pages 18 - 19



## **Connecting Transit and Growth**



Since 2006, approximately 1.7 million square feet of new office space in 20 office buildings has been created within York Region's Centres and

> Since the introduction of Viva service, there has been a increase in multi-storey residential buildings

a world class transit system >>

## Made in York Region with future growth in mind.





Reference: pages 20 - 23

## **Bus Rapid Transit Program - Highlights**



VIVANEXt

Reference: pages 35 - 49

- Testing and commissioning work is underway
- Work on signs, fare collection systems, communications and integrated controls continues





Reference: pages 50 - 53

#### **Yonge Subway Extension**



- On June 16, the Federal Government announced a commitment of over \$36M to advance the planning and preliminary design work
- Discussions are underway with Metrolinx, City of Toronto, and TTC regarding project governance and project management considerations

Reference: pages 54 - 55



## **Facilities and Terminals - Highlights**



Reference: pages 57 - 63



### Innovative planning and design are crucial

#### **Business Plan**


 YRRTC's business plan is the basis for our multi-year capital budget

#### **Related Initiatives**

- Mobility hubs
- Partnership opportunities

#### **Strategic Opportunities**

- Project management supporting implementation of Regional Express Rail
- Civic innovation







## 2016 financial and procurement highlights

#### **Expenditures summary at end of 2016**

	Project expenditures 2016	Project expenditures inception-to-date	Project budget availability	Project budget remaining	Project budget remaining [as a %]
BRT Rapidways and Stations	195.1	1,107.1	1,784.2	677.1	38%
Facilities & Terminals	8.6	154.6	219.9	65.3	30%
Vehicle - Viva Buses	0.0	46.6	46.6	0.0	completed
Toronto-York Spadina Subway Extension*	125.7	1048.0	1,329.2	281.2	21%
Yonge Subway Extension - Conceptual design	0.1	4.1	4.3	0.2	5%
Rapid Transit Initiatives	0.1	2.2	94.5	92.2	98%
Total \$ Millions	\$329.5	\$2,362.7	\$3,478.8	\$1,116.1	32%

Reference: page 69 - 72



## Building financial, social and environmental benefits



- YRRTC supports the triple bottom line business principle
  - More businesses, jobs and housing
  - Vibrant, welcoming communities
  - Healthy environments



Reference: page 75 - 77

#### **Community and business engagement**





#### Making positive impacts in our communities



Reference: page 80 - 81



## νινανινανινανινανινανινανινανι

# Thank you vvvnext

FARE PAYMENT

be moved