

Clause 5 in Report No. 18 of Committee of the Whole was adopted, without amendment, by the Council of The Regional Municipality of York at its meeting held on December 15, 2016.

5

#### 2017-2018 Budget - York Region Rapid Transit Corporation

- 1. Receipt of the presentation by Mary-Frances Turner, President, York Region Rapid Transit Corporation.
- 2. Adoption of the following recommendations contained in the report dated November 16, 2016 from the Commissioner of Finance recommending that:
  - 1. The Committee of the Whole recommends the budget as submitted for York Region Rapid Transit Corporation as follows:
    - a) The 2017 operating budget and the outlook for 2018, as summarized in Attachment 1
    - b) The 2017 capital expenditures and the 2017 Capital Spending Authority, as summarized in Attachment 2.
  - 2. The recommended budget be consolidated by the Treasurer for consideration by Council on December 15, 2016.

Report dated November 16, 2016 from the Commissioner of Finance now follows:

#### 2017-2018 Budget - York Region Rapid Transit Corporation

#### 1. Recommendations

It is recommended that:

- The Committee of the Whole recommends the budget as submitted for York Region Rapid Transit Corporation as follows:
  - a) The 2017 operating budget and the outlook for 2018, as summarized in Attachment 1
  - b) The 2017 capital expenditures and the 2017 Capital Spending Authority, as summarized in Attachment 2.
- 2. The recommended budget be consolidated by the Treasurer for consideration by Council on December 15, 2016.

#### 2. Purpose

This report provides a summary of the 2017-2018 Operating and Capital Budget for York Region Rapid Transit Corporation for consideration by Committee.

#### 3. Background and Previous Council Direction

#### On December 17, 2015 Council approved an operating outlook for 2017 and 2018

As part of the 2016-2018 Budget, Council approved an outlook for the operating budget for 2017 and 2018. This approved outlook formed the starting point for this year's budget. Evolving circumstances and emerging pressures are a natural part of a multi-year budget process. Absent of extraordinary pressures, departments and agencies were expected to stay within their outlook. The 2017-2018 operating budget reflects any revisions that have been made to the previously approved outlook.

#### The 2017 Budget was tabled on November 17, 2016

The consolidated 2017-2018 Operating and Capital Budget was tabled with Council on November 17, 2016. It was received and referred to the December meetings of Committee of the Whole for consideration and recommendation.

The 2017 Budget Direction report, approved by Council on May 19, 2016, outlined in the proposed timelines and indicated that the 2017-2018 budget

#### 2017-2018 Budget - York Region Rapid Transit Corporation

would be approved in December 2016, as long as Council is satisfied with it through the review process.

#### A two-year operating budget was tabled for Council's consideration

The operating budget presented is a two-year budget that spans the remaining years of Council's term. Council is asked to approve the budget for 2017 and the outlook for 2018. The approved outlook will then form the basis for the budget process next year. Council has the authority to change the budget each year in response to changing circumstances and new information.

#### Multi-year commitments for capital projects are proposed as part of the budget process

Many complex capital projects span several years of planning, design and construction, requiring multi-year spending authority.

Capital Spending Authority is requested for projects with contractual and other clear or certain multi-year commitments. As in previous years, Council is asked to approve multi-year Capital Spending Authority for capital projects.

#### 4. Analysis and Implications

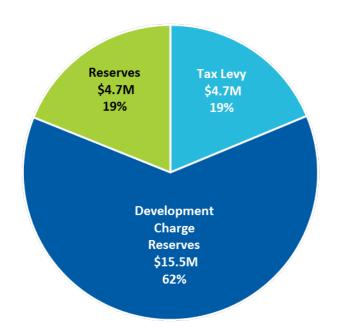
#### **Operating Budget (page 90)**

#### Tax levy funds 19% of York Region Rapid Transit total spending

The budget shows both the gross operating expenditures (total budget) and the net tax levy (the portion of the budget paid for by the tax levy).

York Region Rapid Transit total gross budget for 2017 is \$24.9 million. As shown in Graph 1 below, the tax levy pays for 19% of the services provided by the agency. The rest of the funding largely comes from draws from the development charge reserve, which are used to repay debt.

Graph 1
Gross expenditures of \$24.9 million are primarily funded from development charge reserve draws



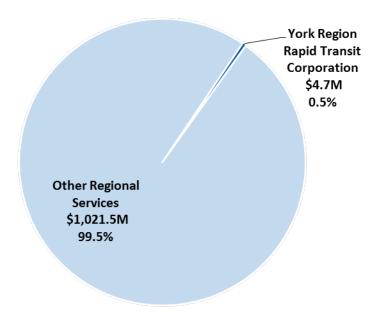
### The proposed budget for York Region Rapid Transit Corporation reflects net operating expenditures of \$4.7 million in 2017

The 2017-2018 Operating Budget includes the cost of providing:

- Base services
- Legislated and contractual requirements
- Fiscal strategy requirements
- Impact of capital
- Growth
- Service enhancements.

The proposed net budget for York Region Rapid Transit Corporation is \$4.7 million, or 0.5% of the total 2017 proposed Regional net operating budget as shown in Graph 2 below.

Graph 2
York Region Rapid Transit accounts for 0.5% of the tax dollar



The proposed budget also includes an outlook for 2018.

Table 1 in Attachment 1 summarizes the proposed gross and net operating budgets for 2017 and the outlook for 2018.

## York Region Rapid Transit is within the approved outlook for all years

York Region Rapid Transit proposed 2017 budget and outlook for 2018 is within the outlook approved as part of the 2016 to 2018 Budget.

#### Capital Budget (page 92)

## Approval of the 2017 capital expenditures of \$310.4 million and Capital Spending Authority of \$442.4 million is requested for York Region Rapid Transit Corporation

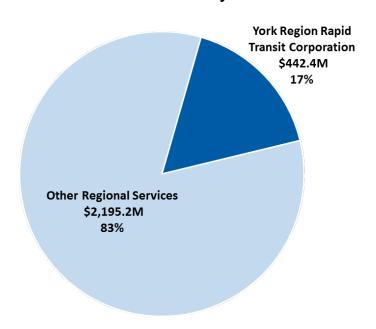
The capital budget includes new infrastructure projects in support of growth, rehabilitation and replacement of existing infrastructure and service enhancement.

The proposed Capital Spending Authority for York Region Rapid Transit Corporation is \$442.4 million, or 17% of the total 2017 Capital Spending Authority, as shown below in Graph 3.

Graph 3

York Region Rapid Transit accounts for 17% of 2017 Capital Spending

Authority



Attachment 2 summarizes the 2017 Capital Spending Authority by program and shows the associated financing sources for York Region Rapid Transit Corporation. Major initiatives include 'Facilities & Terminals' in support of the Viva bus rapid transit system, the completion of the Spadina Subway, and the planning and design of the Yonge Subway. Details on the individual projects included in the program groups are available in the 2017-2018 Budget book.

#### The budget is informed by Council-approved strategies and plans

The 2017-2018 budget for York Region Rapid Transit Corporation reflects the directions and strategies set out in Vision 2051, the York Region Official Plan and the Transportation Master Plan. The budget is also supportive of the objectives outlined in the 2015 to 2019 Strategic Plan.

#### 5. Financial Considerations

The net operating budget for York Region Rapid Transit Corporation totals \$4.7 million in 2017 and includes an outlook for 2018, as summarized in Attachment 1. Council will have an opportunity to make adjustments to the outlook next year if required.

The proposed 2017 Capital Spending Authority reflects a multi-year commitment of \$442.4 million, as summarized in Attachment 2. Expenditures not identified as part of Capital Spending Authority, but contained within the Ten-Year Capital

#### 2017-2018 Budget - York Region Rapid Transit Corporation

Plan, are provided for planning purposes and will be brought forward for formal approval in subsequent budget years.

#### 6. Local Municipal Impact

The Region provides essential services to the residents and businesses in York Region. The challenge of meeting growing demands for service and improving service delivery is addressed through the Region's business planning process. The Region's investments support local municipalities.

#### 7. Conclusion

This report sets out the proposed 2017-2018 budget for York Region Rapid Transit Corporation. To facilitate the completion of the budget process, it is recommended that the Committee's recommendations be forwarded to Council for consideration on December 15, 2016.

For more information on this report, please contact Kelly Strueby, Director, Office of the Budget, at ext. 71611.

The Senior Management Group has reviewed this report.

November 16, 2016

Attachments (2)

7148672

Accessible formats or communication supports are available upon request.

# Attachment 1

#### 2017 to 2018 Budget Summary for York Region Rapid Transit Corporation

Proposed Operating Budget Expenditures (in \$000s)

Donortmont	Page No.	2017 Outlook		2018 Outlook	
Department		Gross	Net	Gross	Net
York Region Rapid Transit Corporation	91	24,884	4,667	31,535	4,441
Total		24,884	4,667	31,535	4,441

Note: Net operating expenditures = tax levy

## 2017 Capital Expenditures and Capital Spending Authority (CSA) York Region Rapid Transit Corporation

York Region Rapid Transit Corporation	Page No.	2017 \$000s	2017 CSA \$000s
Project Expenditures:			
York Region Rapid Transit Corporation	92	310,413	442,420
Total			
Financing Sources:			
Debt Reduction Reserve	92	3,438	3,438
Reserves	92	45,807	79,919
Debenture Proceeds	92	117,209	117,209
Development Charge Reserve Draws	92	58,464	91,602
Grants and Subsidies	92	85,485	138,242
Other Recoveries	92	10	12,010
Total Financing Sources		310,413	442,420

eDocs #7032640 Page 1 of 1



Presentation to

**Committee of the Whole** 

Mary-Frances Turner, President, York Region Rapid Transit Corp. December 1, 2016





#### **Overview of Presentation**

Part 1: Overview of York Region Rapid Transit Corporation and Rapid Transit Achievements

Part 2: 2017 Multi-Year Capital and Operating Budget

Part 3: Budget Recommendations





# Part 1: Overview of York Region Rapid Transit Corporation and Rapid Transit Achievements



Overview of York Region Rapid Transit Corp.



Our mission is to design and deliver an exceptional rapid transit system attracting, moving and connecting people to York Region's urban centres and destinations.

#### YRRTC – a wholly-owned subsidiary of York Region. The Board of Directors comprises of:



Chairman of the Board Frank Scarpitti Mayor Markham



Vice-Chairman of the Board Maurizio Bevilacqua Mayor Vaughan



Director & CEO
Wayne Emmerson
Chairman and CEO
The Regional
Municipality of York



Director

Dave Barrow

Mayor

Richmond Hill



Director Tony Van Bynen Mayor Newmarket



Director
Jim Jones
Regional and
Local Councillor
Markham



Director
Vito Spatafora
Regional and Local
Councillor/Deputy Mayor
Richmond Hill

#### **Executive Management Team**



President Mary-Frances Turner



Chief Financial Officer and Treasurer Michael Cheong



Chief Engineer Paul May



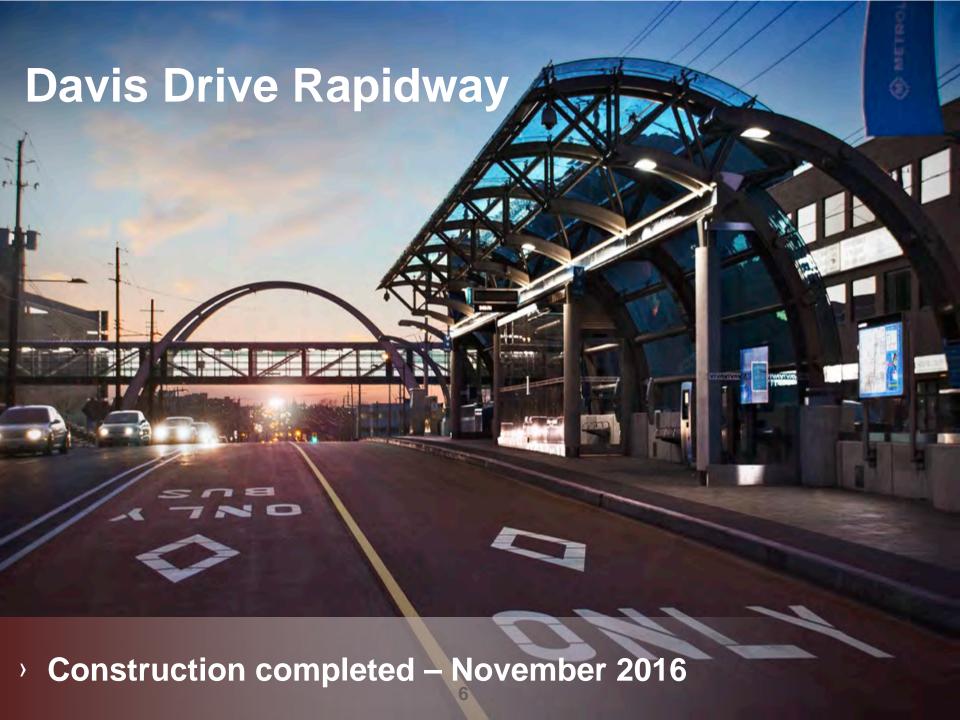
Design Chief, Infrastructure and Development Carolyn Ryall



Chief Communications Officer Dale Albers









## Highway 7 West Rapidway - Vaughan Metropolitan Centre vivastation



Construction on the VMC Spadina Subway vivastation started in August 2016 and will open in early 2018



> Telecommunications & hydro work continues along Yonge Street



- > Bathurst Street water main replacement work is complete
- Centre Street water main replacement and gas main installation under way



LEED Silver certification received – September 2016

## **Cornell Station**



Design and engineering underway, and the Construction
 Contract will be procured in early 2017



**Toronto-York Spadina Subway Extension** 

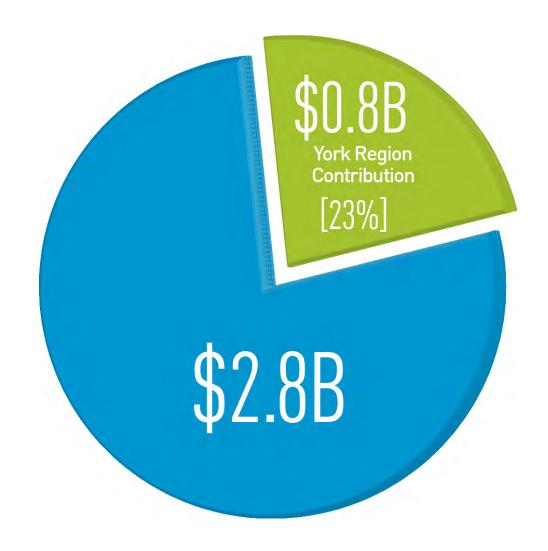


Station work at Pioneer Village, 407, and the Vaughan Metropolitan Centre Stations are approximately 90% complete



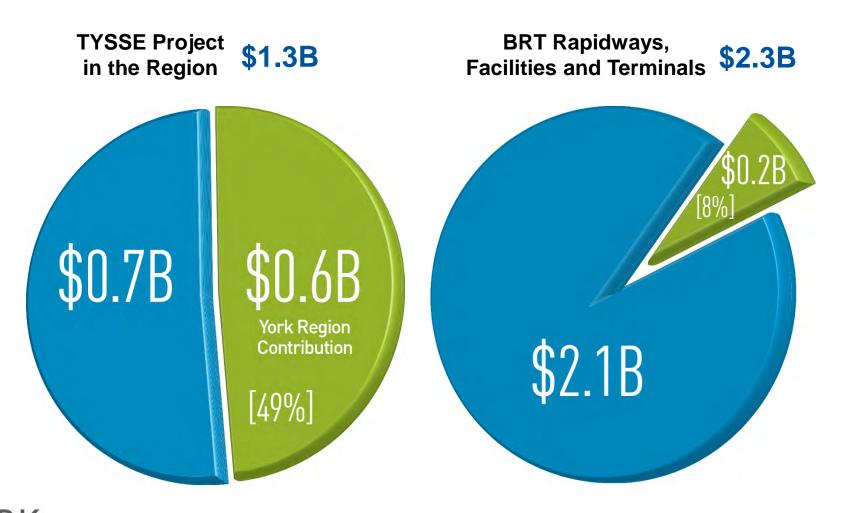
> The Yonge North Subway Extension project is moving forward with preliminary engineering

## Rapid Transit Funded Program, \$3.6B





## Rapid Transit Funded Program, \$3.6B





## 10-Year Capital Program, \$6.1B



## Part 2: 2017 Multi-Year Capital and Operating Budget



## Proposed Regional Budget at a Glance

**Operating Budget** 

**Ten-Year Capital Plan** 

2017 Capital Spending **Authority** 

2017 Capital

**Approved** in 2016 (for 2017)

\$4.9M

\$146.4M

\$135.9M

\$93.4M

**Proposed** in 2017 (for 2017)

\$4.7M

\$442.4M

\$442.4M

\$310.4M







2017 TO 2018 BUDGET

**Pages** 

85,90

## **Operating Budget Summary**

	2016 Approved	2017 Proposed	2018 Outlook
Operating Expenditures (\$M)	35.3	39.0	45.6
Allocations and Recoveries (\$M)	(11.1)	(14.1)	(14.1)
Gross Expenditures (\$м)	24.2	24.9	31.5
Non-Tax Revenues (\$M)	(16.3)	(20.2)	(27.1)
Net Expenditures / Tax Levy (\$M)  Increase/(Decrease) (Year-over-Year) 2016 Approved Outlook	7.9 -	4.7 (40.8%) (40.8%)	4.4 (4.8%) (4.8%)
Total FTEs * New FTEs * 2016 Approved Outlook New FTEs *	48.0 - -	48.0 - -	48.0 -

Top two charts on



Middle graph on

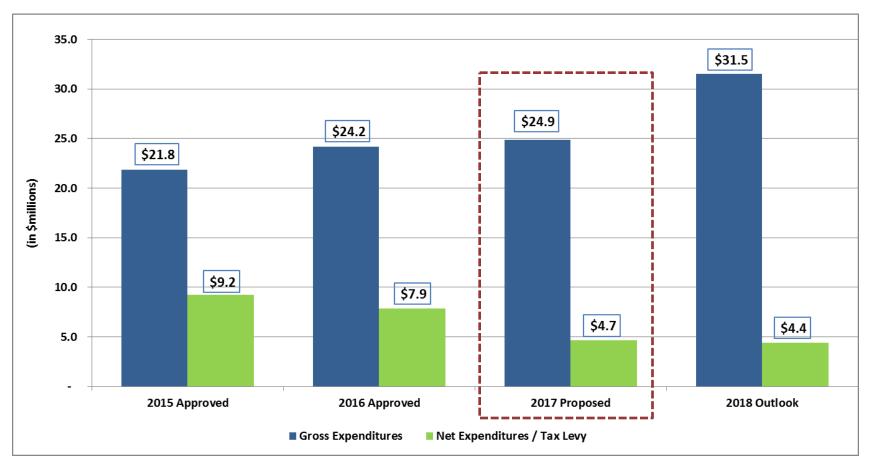


<sup>\*</sup> FTEs = Regular Full-Time Staff at YRRTC; Temporary Full-Time Staff not included – 52



## **Operating Budget Summary**

#### 4-year Operating Budget Spending









## **2017 Gross Operating Budget**

**YRRTC** YRRTC **Funding Sources Gross Operating Budget** \$24.9M \$24.9M YRRTC Staff & Admin. => \$2.5M York Region Net Financing costs => \$2.2M **Rapid Transit** Corporation **Tax Levy** 1.2% Reserves \$4.7M \$4.7M 19% 19% Other Regional Services 98.8% **Development** Charge Reserves \$15.5M 62%

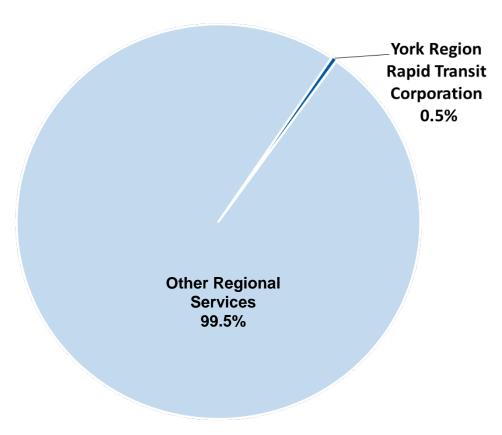






## **2017 Net Operating Budget**

## YRRTC Net Operating Budget \$4.7M







## **Proposed Capital Budget**

Capital Plan & Budget (\$ Millions)	Regional
Total Regional Funded Program	\$1,694.6
Ten-Year Capital Plan	\$442.4
2017 Capital Spending Authority	\$442.4
2017 Capital	\$310.4

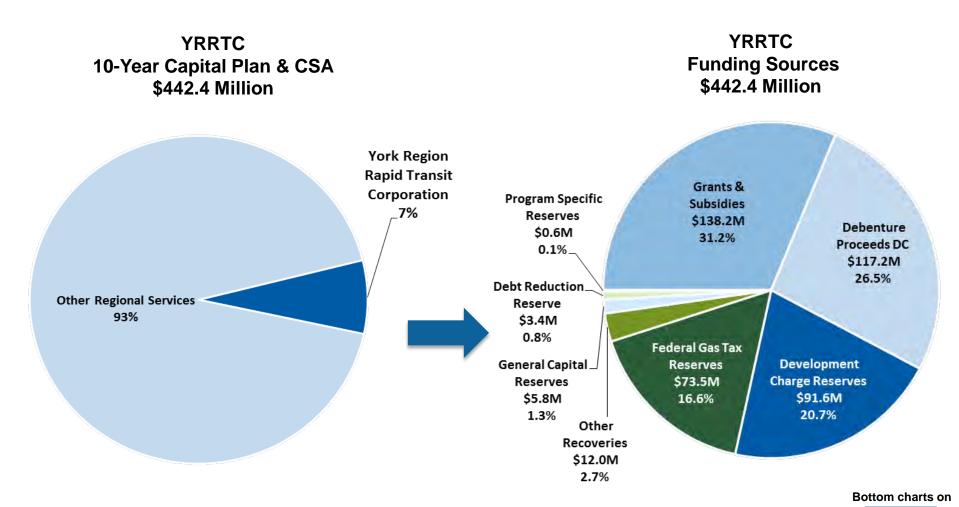
Appendix section



Top chart



## 2017 CSA and Funding Sources, \$442.4M







## 2017 CSA, \$442.4M

Current Funded Capital Programs (in \$ Millions)	Regional Capital Program (in \$ Millions)	% Total Program
BRT Facilities & Terminals	\$219.9	13.0%
BRT Rapid Transit Vehicles	\$46.6	2.8%
Toronto-York Spadina Subway Extension	\$1,329.2	78.4%
Yonge Subway Extension – Studies	\$95.6	5.6%
Rapid Transit Initiatives	\$3.2	0.2%
Total Capital Programs	\$1,694.6	100.0%

Capital Spending Authority (in \$ Millions)	% CSA
\$63.2	14.3%
	0.0%
\$287.1	64.9%
91.3	20.6%
\$0.8	0.2%
\$442.4	100.0%





#### Appendix section on





#### Appendix section on





Total Capital Programs – \$1.695 billion Total York Region Funded – \$764.8M Capital Spending Authority – \$442.4M York Region Funded – \$292.2M



## 2017 CSA: Facilities & Terminals, \$63.2M

OMSF - \$0.3M



SmartREIT Terminal VMC - \$32.9M



Cornell Terminal - \$21.2M



Park 'n' Ride Facilities – \$8.9M

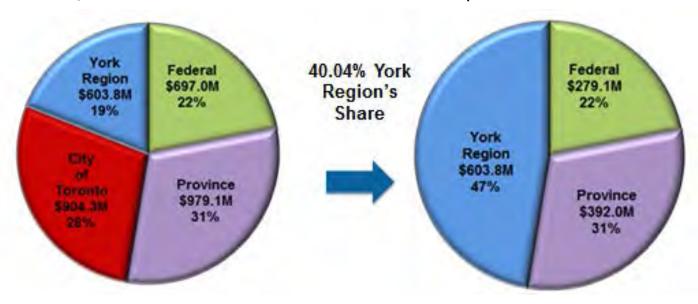


- Park 'n' Ride Facility at Warden Ave. & Enterprise Dr.
- Other Facilities along Highway 7 West and Yonge St. under review

## 2017 CSA: TYSSE, \$287.1M

**Total TYSSE** \$3.184 Billion

TYSSE \$1.275 Billion





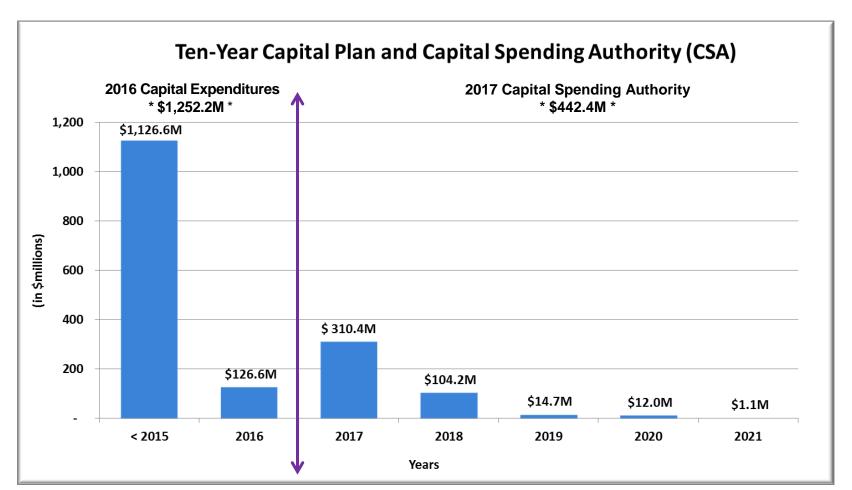
## 2017 CSA: Yonge Subway Extension, \$91.3M

#### **Key Objectives to Move Yonge Subway Extension Forward**

- Establish interim governance and project management structure
- Execute memorandum of agreement
- Build project team organization
- Finalize work program
- Issue preliminary engineering study request for proposal [RFP]
- Establish communications & community relations plan
- Procure advisory services
- Secure PTIF funding
- Develop activity stream work plans
- Establish formal governance and project management structure



# Ten-Year Capital Plan and Capital Spending Authority









# Part 3: Budget Recommendations



## **Budget Recommendations**

- 1. The Committee of the Whole recommends the budget as submitted for YRRTC as follows:
  - a) The 2017 operating budget and the outlook for 2018, as summarized in Attachment 1
  - a) The 2017 Capital Expenditures and Capital Spending Authority, as summarized in Attachment 2
- 2. That the recommended budget be consolidated by the Treasurer for consideration by Council on December 15, 2016



## Thank you

