


#### **Presentation Overview**

Annex Project Overview

 Review of Feedback from August 26, 2014 Presentation to Accessibility Advisory Committee

Interior Design Accessibility Review

#### Aerial View of the Annex



### First Floor Interior Perspective

#### First Floor:

- Access York
- Corporate Learning
- Conference Centre
- Cafeteria
- Bridge Connection





### Second Floor Interior Perspective

#### Second Floor:

Courts Services

#### Third Floor:

- Public Health Clinics
- Ontario Works
- Social Services
- Housing Services

#### Your advice made a difference!

- Front doors changed to automatic sliding doors
- Service counter design that takes into consideration varying abilities, not only wheelchair accessibility

### Thank you for your feedback!

- ✓ Accessible underground parking
- ✓ Crosswalks from parking to entrance
- ✓ Turning radius for buses
- ✓ Accessible washroom accessories
- ✓ Accessible signage

#### **Atrium**



Daylight, visual connections, orientation and wayfinding

#### Floor Finishes and Materials



Firm, stable, slip-resistant, low/no glare finishes carpet tile, porcelain tile and resilient flooring

### Materials – Colour Contrasting






Wood doors and frames with contrasting white walls Solid doors and frames finished with a dark paint finish

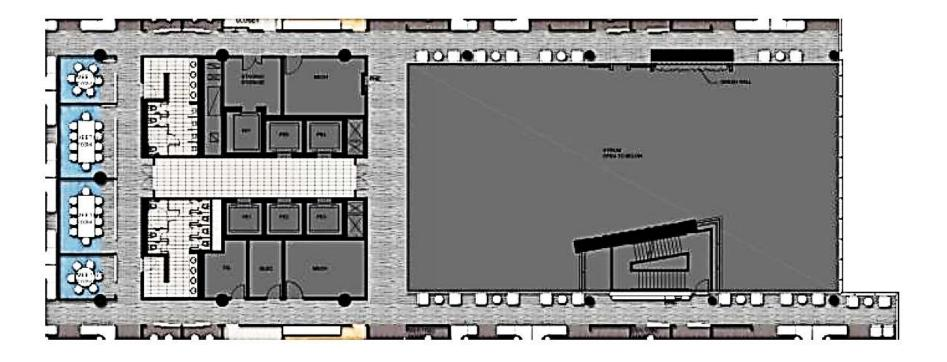
### Elements – Colour Contrasting





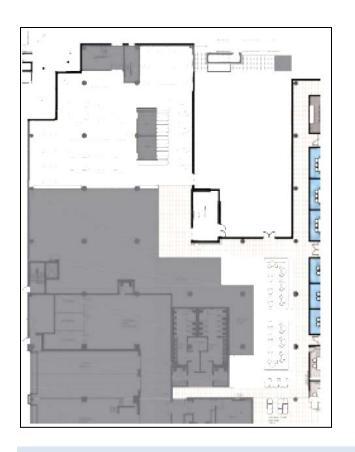
#### Colour contrast and no/low glare finishes


#### **Material Selections**



Light coloured porcelain tiles in lobby areas and washrooms contrasting carpet tiles located around elevator core, atrium floors, and all corridors on floors three to six

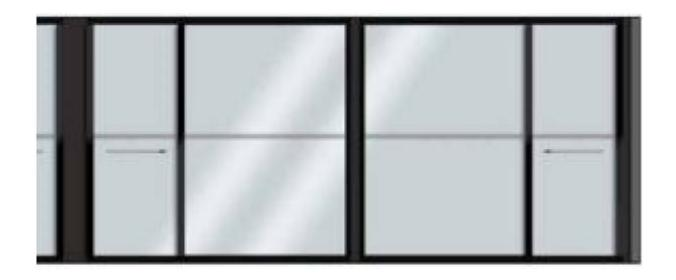
#### **Material Selections**





Ground floor: contrasting tile finish on main paths of travel, light-coloured tile used to identify café and cafeteria area

## Glazing – Vision Banding




2" Vision strip located at 1350mm above the finished floor provided on all glass panels and doors

### Accessible Parking



25 accessible parking spaces, access aisles, crosswalks and ramp access to entrances

#### **Door Hardware**



Lever hardware on all swing doors

Pull hardware on all sliding office-doors

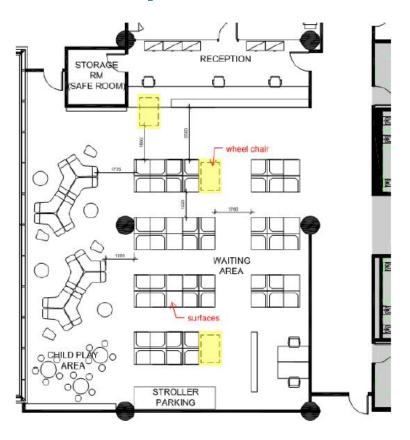
Automatic door operators at accessible entrances, washrooms, doors without push/pull latch clearance and courtrooms

### Reception/Waiting Areas



Lower counters with suitable knee clearance on ground and third floor reception desks

### Reception/Waiting Areas





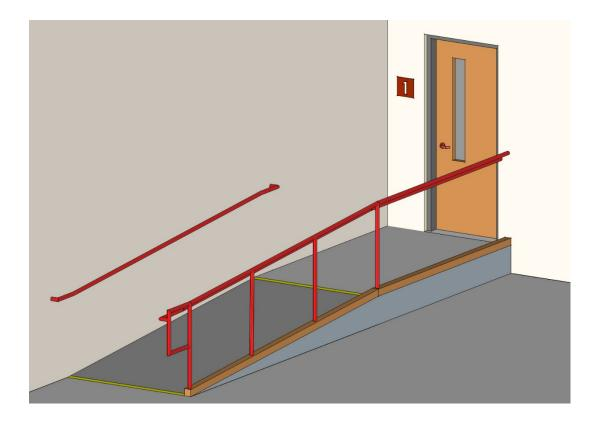
Clear floor space of 915mm and 1370mm adjacent to seating Accessible seating options with back and arm supports

#### **Accessible Stairs**



Detectable warning surfaces, colour contrast, handrails, slip resistant nosing material, low gloss surfaces

### Ramps



Slope, handrails, landings, and colour contrast strips

#### Courtrooms



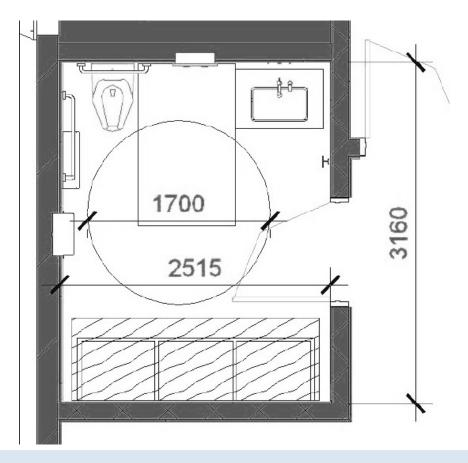
Accessible Judge's dais, witness box, public seating

## Court Services, Holding Cells



Colour contrast, turning space, transfer space and threshold

#### Accessible/Universal Washrooms



Two located on the ground floor and two located on the third floor

## Signage



Colour contrast, tactile, braille and futura font

## **Emergency Systems**





# Sprinkler system, audio and visual alarms and grade level exits

## Thank you!



## Questions?

