#### York Region **CENSUS RELEASE REPORT** FAMILY, HOUSEHOLDS, **MARITAL STATUS** AND LANGUAGE 44,580 (99%) **York Region Residents'** 270 (1%) **Knowledge of Official Languages English and/or French** 1,041,175 (94%) 23,430 (99%) 61,855 (6%) 180 (1%) **Neither English nor French** GWILLIMBURY 81,685 (98%) 44,240 (97%) 1,675 (2%) 1,195 (3%) <u>NEWMARKET</u> 53,755 (98%) **STOUFFVILLE** 1,200 (2%) 24,120 (99%) 294,990 (90%) 275 (1%) **RICHMOND** 32,790 (10%) 182,180 (94%) 11,815 (6%) 292,190 (96%) 12,450 (4%)

## **FACTS AT A GLANCE**

# YORK REGION KNOWLEDGE OF OFFICIAL LANGUAGES

BY LOCAL MUNICIPALITY

Since 2011, the number of people living alone in York Region **increased by 24 per cent** to 52,465 people in 2016, outpacing growth in all other family types

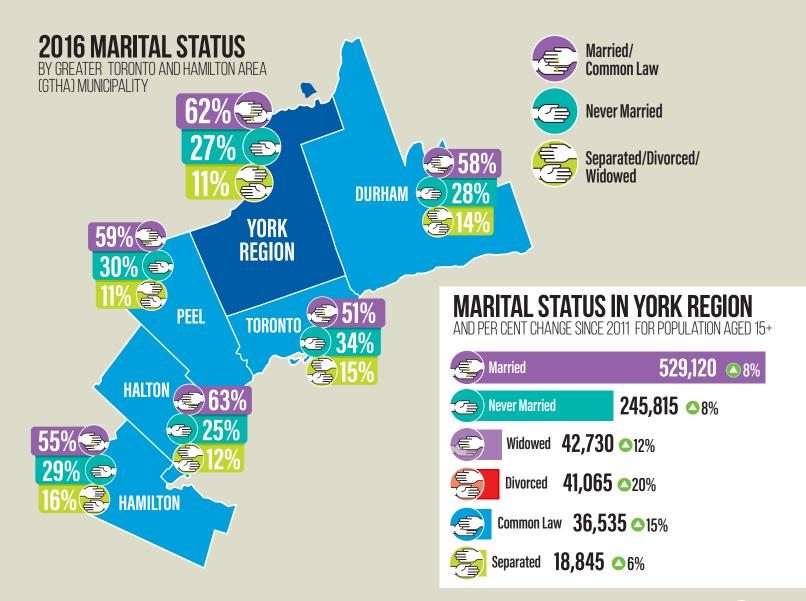
Multiple-family households<sup>1</sup> increased by 15 per cent to 2,650 households between 2011 and 2016

From 2011 to 2016, the number of lone-parent families increased by 13 per cent to 43,915 in 2016

**31 per cent** (316,170 people) of York Region residents reported speaking a non-official language most often at home

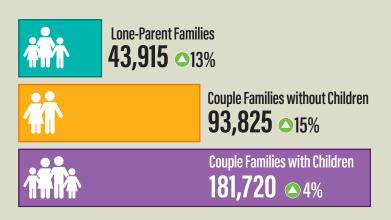
Over **120 different languages** were spoken in York Region in 2016

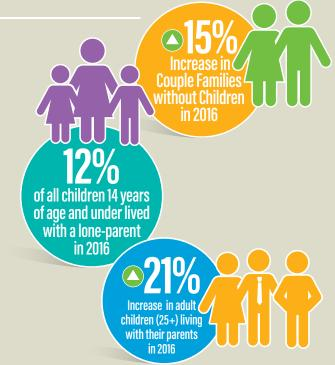
<sup>&</sup>lt;sup>1</sup>Multiple-family households - Refers to households in which two or more census families occupy the same private dwelling Numbers may not add up due to rounding



#### **2016 YORK REGION FAMILIES**

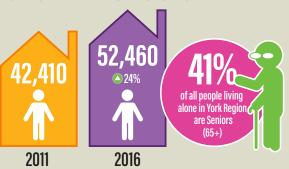
BY CENSUS FAMILY TYPE AND PER CENT CHANGE SINCE 2011 Couple families (married/common law) with children remain the dominant family type in York Region



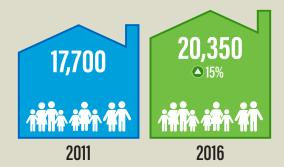




## YORK REGION ONE PERSON HOUSEHOLDS INCREASED BY 24 PER CENT SINCE 2011

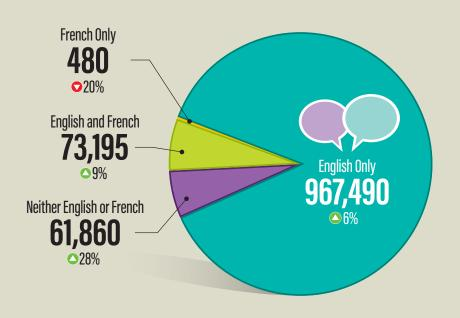


## YORK REGION MULTIPLE FAMILY HOUSEHOLDS INCREASED BY 15 PER CENT SINCE 2011



#### 2016 KNOWLEDGE OF OFFICIAL LANGUAGES

IN YORK REGION

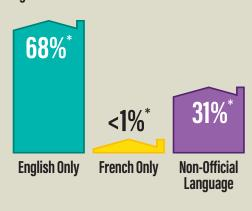


### language at home spoke reported no knowlege of Chinese languages **English or French** in 2016 since 2011

#### **HOUSEHOLD LANGUAGES**

IN YORK REGION

68 per cent of all York Region households speak English most often at home\*



#### **NON-OFFICIAL LANGUAGES SPOKEN AT HOME**

INIOST OF TEIN IN TOTAL	ILUIUIN		
1. Cantonese			83,405
2. Mandarin		63,775	
<b>3. Persian</b> (Farsi)	25,705		
4. Russian	24,540		
5. Italian 16,4	485		

<sup>\*</sup>Numbers based on the total number of respondents who provided a single response at the time of data collection



#### HOUSEHOLD COMPOSTION BY LOCAL MUNICIPALITY

Municipality	Household Composition						
	Multiple Family Households			One Person Households			
	2011	2016	% Change since 2011	2011	2016	% Change since 2011	
Aurora	405	555	37%	2,740	3,085	13%	
East Gwillimbury	240	270	13%	1,010	1,120	11%	
Georgina	450	575	28%	3,140	3,520	12%	
King	180	290	61%	965	1,225	27%	
Markham	7,305	8,160	12%	10,225	13,790	35%	
Newmarket	810	1,060	31%	5,015	5,120	2%	
Richmond Hill	3,150	3,520	12%	8,110	10,130	25%	
Vaughan	4,740	5,310	12%	9,160	12,155	33%	
Whitchurch-Stouffville	425	605	42%	2,040	2,320	14%	
York Region	17,700	20,350	15%	42,410	52,460	24%	

#### **2016 YORK REGION FAMILIES** BY CENSUS FAMILY TYPE AND LOCAL MUNICIPALITY

Municipality	Total Census Families	Couples with Children		Couples without Children		Lone-Parent Families	
		Families	% Share	Families	% Share	Families	% Share
Aurora	15,960	8,905	56%	4,730	30%	2,330	14%
East Gwillimbury	7,085	3,665	52%	2,605	37%	815	11%
Georgina	13,385	5,945	44%	5,050	38%	2,395	18%
King	7,090	3,960	56%	2,430	34%	700	10%
Markham	95,480	54,405	57%	27,935	29%	13,140	14%
Newmarket	23,945	12,675	53%	7,135	30%	4,135	17%
Richmond Hill	56,545	32,785	58%	15,970	28%	7,790	14%
Vaughan	86,550	52,035	60%	23,350	27%	11,165	13%
Whitchurch-Stouffville	13,420	7,350	55%	4,625	34%	1,440	11%
York Region	319,460	181,720	57%	93,825	29%	43,915	14%

For questions, please contact Long Range Planning at paul.bottomley@york.ca or 1-877-464-9675 ext. 71530 For accessible formats or communication support, please contact Corporate Communications at 1-877-464-9675 ext. 71234

