#### York Region | 2021 Census Release Report

#### Age, Sex, Gender and Dwelling 70 **56%** INCREASE **CHIPPEWAS OF Ivpes GEORGINA ISLAND FIRST NATION** 8,015 **20%** INCREASE **GEORGINA** 2021 YORK REGION SENIORS 199,185 4.805 23% INCREASE SINCE 2016 38% INCREASE EAST GWILLIMBURY 13,940 21% INCREASE to just 4.4% in 2001 **8,940** NEWMARKET 22% INCREASE 9,560 WHITCHURCH-**STOUFFVILLE** 32% INCREASE AURORA 4,450 18% INCREASE 34,665 62,055 25% or 12,025 units KING 22% INCREASE 24% INCREASE RICHMOND MARKHAM 52,690 HILL 21% INCREASE VAUGHAN

Facts at a Glance

York Region 2021 Census Age, Sex, Gender and **Dwelling Types** 

by Local Municipality

For the first time, the number of York Region residents aged 65+ was greater than the number of children younger than 15

70 to 74 year old residents were the fastest growing five year age group from 2016 to 2021, growing by 43% or 15,915 people

14.2% of York Region residents are close to retirement age (55 to 64) in 2021, compared

While the proportion of single-detached dwellings in York Region decreased from 75% to 62% between 2001 and 2021 they continue to be the most common dwelling type in the Region

Apartment units were the fastest growing structure type since 2016, increasing by

Yórk Region

Note: All population figures do not include the census undercoverage. Totals may not add up due to rounding.

Chippewas of Georgina Island First Nation is independent of The Regional Municipality of York. The Chippewas of Georgina Island are important neighbours and we have included their population data in the Census bulletin. York Region census dwelling counts do not include the Census Subdivision of Georgina Island.

York Region | 2021 Census Release Report | Age, Sex, Gender and Dwelling Type

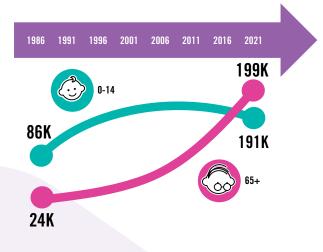
# 2021 Average Age

In York Region, Ontario and Canada

York Region	<b>41.4</b> YEARS
Ontario	<b>41.8</b> YEARS
Canada	<b>41.9</b> YEARS

## **2021 Children and Seniors**

Growth in children (0 to 14) and seniors (65+) growth from 1986 to 2021



## York Region Labour Force Replacement Ratio For 2001 to 2021



Labour Force Replacement Ratio - refers to the number of people expected to enter the workforce (aged 15-24) compared to those expected to leave it (aged 55-64).

# **2021 York Region Population**

By gender<sup>1</sup>, proportion of men<sup>+</sup> to women<sup>+</sup>



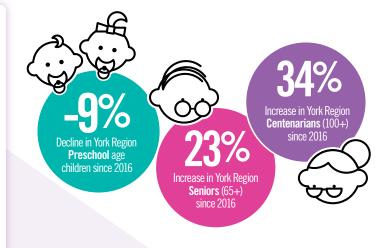


**Did you know** that starting in 2021, gender was included in the census questionnaire? To protect confidentiality, data may be aggregated under the "Men+" and "Women+" gender categories.

# 2021 York Region Population

By age and percent change since 2016

	s were the fas group increas 5 people		634,720 +5%		
52,095	139,120	148,220		198,920	255
-9%	+1%	+1%		+23%	+34%
<b>Preschool</b> (0 to 4 years)	School Age	Youth	Working Age	Seniors	Centenarians
	(5-14 years)	(15-24 years)	(25-64 years)	(65-99 years)	(100 years +)



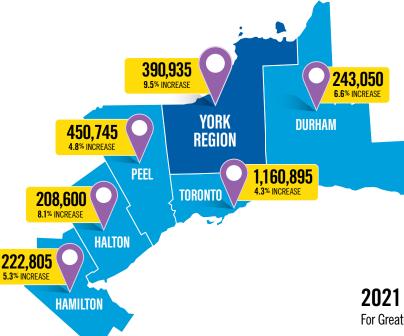
<sup>1</sup> **Gender** - refers to an individual's personal and social identity as a man, woman or non-binary person (a person who is not exclusively a man or a woman). Individuals in the category "non-binary persons" are distributed into the other two gender categories and are denoted by the "+" symbol.

"Men+" includes men and boys, as well as some non-binary persons.

"Women+" includes women and girls, as well as some non-binary persons.

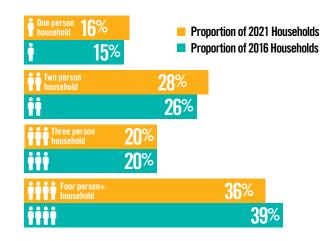
## **2021 Total Dwelling Units<sup>2</sup>**

For Greater Toronto and Hamilton Area (GTHA)



## York Region Households By Household Size

Proportion of one and two person households has increased since 2016



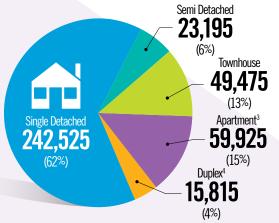
## 2021 Average Household Size

For Greater Toronto and Hamilton Area

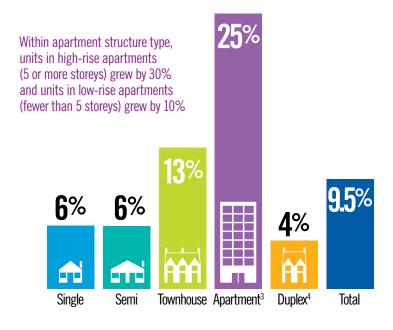


## 2021 York Region Dwellings

by Structure Type



2021 Growth Rate by Structure Type of Dwelling



<sup>2</sup> Dwelling unit - Refers to units that are occupied

<sup>3</sup>**Apartment** - Includes all apartments which can be broken down into apartments in a building fewer than 5 storeys and apartment in a building with 5 or more storeys

<sup>4</sup>**Duplex** - Refers to an apartment or flat in a duplex

## **2021 Population** By Age, Local Municipality and % Change since 2016

Municipality	2021 Resident Age									
	Age 0 to 4 Years		Age 5 to 14 Years		Age 15 to 24 Years		Age 25 to 64 Years		Age 65 Years +	
	2021 Population	% Change Since 2016								
Aurora	2,975	9%	7,600	7%	7990	0%	33,915	12%	9,560	32%
Chippewas of Georgina Island First Nation*	15	0%	25	-17%	20	-20%	105	-25%	70	56%
East Gwillimbury	2,215	74%	4,415	55%	3,875	29%	29% 19,325		4,805	38%
Georgina	2,555	2%	5,210	4%	4,890	-13%	-13% 26,975		8,015	20%
King	1,260	1%	3,615	13%	3,610	11%	11% 14,395		4,450	18%
Markham	14,350	-16%	39,530	3%	40,895	-4%	181,660	0%	62,055	24%
Newmarket	4,005	-8%	10,515	0%	11,255	-6%	48,215	5%	13,940	21%
Richmond Hill	7,555	-12%	22,420	-7%	26,250	1%	111,145	3%	34,665	22%
Vaughan	14,375	-12%	38,915	-6%	43,995	6%	17,3130	6%	52,690	21%
Whitchurch- Stouffville	2,785	-14%	6,865	13%	5,425	11%	25,850	6%	8,940	22%
York Region	52,090	-9%	139,110	1%	148,205	1%	634,715	5%	199,190	23%

\* Chippewas of Georgina Island First Nation is independent of the Regional Municipality of York. The Chippewas of Georgina Island are important neighbours and we have included their population data in the Census bulletin.

### 2021 Housing Mix By Local Municipality

Municipality	2021 Housing Unit Mix										
		Single D	Single Detached Semi Detached		Townhouse		Apartment		Duplex		
	Total Units	Units	% Share	Units	% Share	Units	% Share	Units	% Share	Units	% Share
Aurora	21,510	12,990	60%	1,490	7%	3,615	17%	2,745	13%	670	3%
East Gwillimbury	11,445	9,310	81%	400	3%	1,110	10%	285	2%	340	3%
Georgina	17,895	14,990	84%	460	3%	785	4%	1,090	6%	570	3%
King	8,970	7,835	87%	150	2%	370	4%	520	6%	95	1%
Markham	110,870	62,290	56%	6,985	6%	15,985	14%	19,540	18%	6,070	5%
Newmarket	30,295	18,295	60%	2,255	7%	3,880	13%	3,870	13%	1,995	7%
Richmond Hill	69,320	39,350	57%	2,665	4%	10,510	15%	14,660	21%	2,135	3%
Vaughan	103,910	65,035	63%	7,960	8%	11,410	11%	16,015	15%	3,490	3%
Whitchurch- Stouffville	16,720	12,430	74%	830	5%	1,810	11%	1,200	7%	450	3%
York Region	390,935	242,525	<b>62</b> %	23,195	6%	49,475	13%	59,925	15%	15,815	4%

For questions please contact York Region Long Range Planning at: futureyork@york.ca or call 1-877-464-9675 ext. 71530

For accessible formats or communication support, please contact Corporate Communications at: **1-877-464-9675** ext. 71234 or **yr.corporate.communications@york.ca** 

York Region | 2021 Census Release Report | Age, Sex, Gender and Dwelling Type

