York Region | 2021 Census Release Report

## Agriculture



Facts at a Glance

York Region 2021 Census Total Operating Revenues and Farm Area

by Local Municipality

York Region had the **third highest total operating revenues** in the Golden Horseshoe<sup>2</sup> at **\$2,903 per acre** 

From 2016 to 2021, York Region recorded a decrease of **108 farms** (15%) and **8.171 acres** (6%) of farmland

Farmland accounted for 31% of York Region's land area in 2021, down from 32% in 2016

**70% of farms** in York Region are **less than 130 acres** in size, the average **farm size increased** by 11% to **223 acres** since 2016

**70% of farm operators** in York Region were over the age of 55, with the average age of a farm operator in 2021 being 60

<sup>2</sup> Golden Horseshoe in this bulletin refers to the cities and regions that make up the Golden Horseshoe Food and Farming Alliance including Durham, Halton, Hamilton, Peel, Niagara, Toronto and York Region.

Note: Totals may not add up due to rounding.

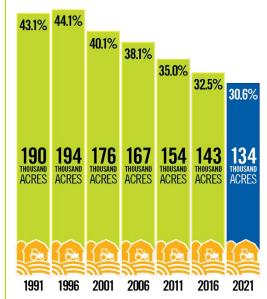
York Region

<sup>\*</sup> For the 2021 Census of Agriculture, the Towns of Aurora, Newmarket and Richmond Hill are reported as one consolidated Census Subdivision.



#### **York Region Farm Area by Census Year**

% of Total York Region Land Area







35 FARMS Aurora, Richmond Hill, Newmarket 106 FARMS East Gwillimbury 102 FARMS Georgina King 182 FARMS 44 FARMS Markham Vaughan **52 FARMS** Whitchurch-Stouffville 83 FARMS

**15% DECREASE** in NUMBER of FARMS since 2016

of Total Farmlands in

the Golden Horseshoe

are in York Region

Distribution of Farmland Across the **Golden Horseshoe**\*



Hamilton

Niagara

95,583 ACRES (377 FARMS) 72.920 ACRES (431 FARMS) Peel Halton

Durham

**264,518** ACRES (1.200 FARMS)

**6,389** ACRES (53 FARMS)

York

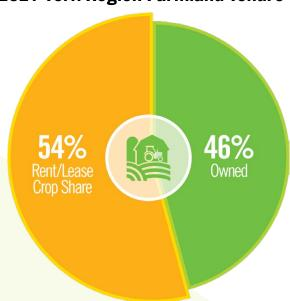
Toronto

Golden Horseshoe in this bulletin refers to the cities and regions that make up the Golden Horseshoe Food and Farming Alliance including Durham, Halton, Hamilton, Peel, Niagara, Toronto and York Region.

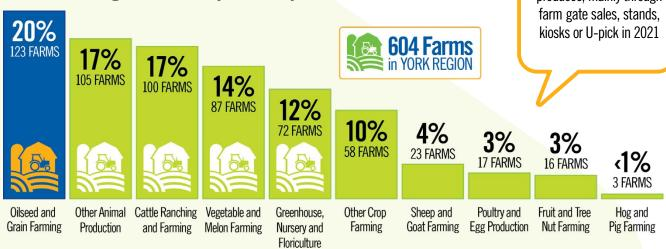
#### 2021 York Region Farms by Size

# 13% 81 FARMS 26% 160 FARMS 4% 24 FARMS 10 to 129 Acres 130 to 1,119 Acres >1,120 Acres

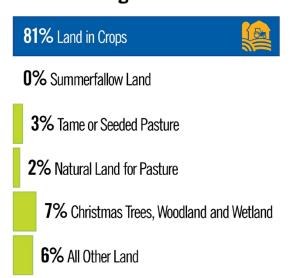
#### **2021 York Region Farmland Tenure**




#### 2021 York Region Farms by Industry



#### **2021 York Region Farmland Uses**







132 farms in York Region (22%) reported selling directly to consumers, most of them selling unprocessed agricultural produces, mainly through farm gate sales, stands, kiosks or U-pick in 2021

#### 2021 York Region Major Fruit, Vegetable and Field Crops



Major Vegetable Crops





#### **Major Field Crops**



### DID YOU KNOW?

67 farms in York Region (11%) reported using solar, bioenergy/biomass combustion, or geothermal technology to generate renewable energy in 2021, up from 51 farms (7%) in 2016

#### **2021 York Region Livestock and Poultry Inventories**

#### **Livestock Inventory**





**70%** of **farm operators** in York Region were over the age of **55** in 2021

#### Sheep and Lambs





#### **Poultry Inventories**

Hens and Chickens

166,581



#### **Definitions**

**Census farm** - In 2021, a farm (or census farm) was defined as a unit that produces agricultural products and reports revenues or expenses for tax purposes to the Canada Revenue Agency.

**Farm headquarters rule** - The Census of Agriculture "farm headquarters rule" concept refers to the assignment of all data collected for an agricultural operation to a single main farm location, as reported by

the census respondent. This methodology is applied to all agricultural operations in Canada, including those composed of numerous parcels of land located in different geographic areas (such as rural municipalities or counties). The application of the "farm headquarters rule" could result in some perceived inconsistencies related to the allocation of land and commodities to different Census Consolidated Subdivisions (CCS), from census to census.

For questions please contact York Region Long Range Planning at: futureyork@york.ca or call 1-877-464-9675 ext. 71530

For accessible formats or communication support, please contact Corporate Communications at: **1-877-464-9675** ext. 71234 or **yr.corporate.communications@york.ca** 

