#### **Wayne Emmerson**

Chairman and CEO



The Regional Municipality of York 17250 Yonge Street Newmarket, Ontario L3Y 6Z1

Tel: 905-895-1231

email: wayne.emmerson@york.ca

February 5, 2021

Hon. Christine Elliott Minister of Health Ministry of Health 777 Bay St. 5<sup>th</sup> floor Toronto, Ontario M7A 2J3 christine.elliott@ontario.ca

Hon. Merrilee Fullerton Minister of Long-Term Care Ministry of Long-Term Care 438 University Avenue, 6<sup>th</sup> floor Toronto, Ontario M7A 1N3 merrilee.fullerton@ontario.ca

Dear Ministers:

## Re: Long-Term Care Bed Forecast for York Region and Implications for Senior Housing and Home Care Needs

The Regional Municipality of York is seeking commitment from senior levels of government to advance collaborative efforts and funding to increase the number of long-term care beds and encourage more housing options for seniors.

We support the Province's commitment to expand access to long-term care beds as part of the promise to end hallway medicine and are encouraged by a further commitment to modernize and build a safer long-term care system by investing \$1.75 billion over the next five years and adding 30,000 new long-term care beds over the next 10 years.

The federal government noted in its 2020 Speech from the Throne, it will work with provinces and territories to set new, national standards for long-term care, and help people stay in their homes longer. This was also reflected in the 2020 Provincial budget released November 6 with the inclusion of the proposed tax relief to help seniors live safely at home through the Seniors' Home Safety Tax Credit, and a \$3.1 million investment in Seniors Active Living Centres to help seniors remain healthy and active as they age in the community.

Between 2016 and 2041 the senior population in York Region is projected to increase by 162.3%. To respond to the needs of the Region's growing aging population, York Region commissioned a

February 5, 2021 Page 2 Long-Term Care Bed Forecast for York Region and Implications for Senior Housing and Home Care Needs

study to better understand the need for seniors' housing options and the current and future need for long-term care.

Our **Forecast for Long Term Care and Implications for Seniors' Housing** report accompanying this letter found there is an unmet need for long-term care beds and affordable senior-friendly housing options in York Region. Without significant investment now, there will not be enough beds to service our aging population and they will need to find other options for housing, home care and related supports. Our investigation has revealed five important steps for the provincial government to consider:

- 1. Allocate more long-term care beds in York Region
- 2. Revise funding models to incentivize development of new long-term care beds
- 3. Relieve municipalities of the responsibility for increased health care costs
- 4. Support development of more housing options for seniors
- 5. Invest in prevention initiatives to reduce and manage health-related demands

As committed members of the Ontario Health Teams in York Region, we continue to leverage partnerships with community support services and health care providers to inform local programs and services. Collaboration across all levels of government is fundamental to finding the optimal solutions to support our seniors.

Thank you for your on-going commitment to better support our aging population.

Your efforts to advance solutions is much appreciated. Please encourage your staff teams to reach out to Lisa Gonsalves, General Manager, Paramedic and Seniors Services, at 1-877-464-9675 extension 72090 or by email at <a href="mailto:Lisa.Gonsalves@york.ca">Lisa.Gonsalves@york.ca</a> to elaborate on opportunities across York Region.

Sincerely,

Wayne Emmerson Chairman and CEO

Attachment 1 Five-steps to address pending shortages of seniors' accommodations in York

Region

Attachment 2 Report to York Region Committee of the Whole: Forecast for Long-Term Care and

Seniors' Housing Implications

Cc York Region MP's and MPP's

York-#11821136

## Five-steps to address pending shortages of seniors' accommodations in York Region:

#### Allocate more long-term care beds in York Region

As of October 2019, there were 5,032 individuals on the Central Local Health Integration Network waitlist for placement in York Region's 28 homes (3,727 beds). Although 892 new beds have been allocated to York Region as part of the commitment to build a stronger long-term care system, the Region currently has 50 beds per 1,000 individuals aged 75 and over, well below the provincial target of 85 beds. The current gap of 2,000 beds will grow to 2,676 by 2021, nearly 8,000 by 2031 and reach 15,000 by 2041.

#### Revise funding models to incentivize development of new long-term care beds

Revised funding models are needed to incentivize expansion of existing long-term care homes and encourage building new long-term care facilities. Providing funding to plan, build and/or redevelop long-term care homes at the outset of the project, regardless of ownership, will facilitate development of more long-term care beds.

#### Relieve municipalities of the responsibility for increased health care costs

Residents admitted to long-term care homes are increasingly frail with multiple medical conditions, dementia and/or behavioural issues. Like most municipalities, York Region must rely on property taxes to supplement provincial funding which does not cover the cost of providing programs and services to our long-term care residents. Current funding levels and the funding allocation models are not keeping pace with the increasing acuity of residents and increasing regulatory requirements. This funding arrangement is not sustainable; municipalities cannot increase taxes indefinitely.

#### Support development of more housing options for seniors

For seniors to age safely in place in their own homes, access to suitable housing options and services is necessary. Demand for affordable housing for seniors living in York Region continues to increase with 8,666 seniors on the community housing waitlist (53.3% of total waitlist applicants). At 14%, York Region has the lowest proportion of rental housing stock in the Greater Toronto-Hamilton area with a total of 50,340 rental units. In 2019, the vacancy rate for rental housing in York Region was 1.2%, well below a considered healthy rate of 3%. Affordable housing options, including purpose built rental, need to be developed to allow more seniors to age in place at a price they can afford. Access to appropriate supports in the community or in supportive housing settings could delay or avoid long-term care admission for some seniors.

#### Invest in prevention initiatives to reduce and manage health-related demands

To decrease demand on emergency health services, including hospitals, more funding is needed for preventative programs which improve and maintain seniors' health. This would include public health fall prevention programs, community paramedicine initiatives and programs to promote physical activity, healthy eating and social connectedness. This includes enhanced funding for community care supports such as adult day programs, home care and respite services.

### The Regional Municipality of York

Committee of the Whole Community and Health Services November 5, 2020

Report of the Commissioner of Community and Health Services

### Forecast for Long-Term Care and Seniors' Housing Implications

#### 1. Recommendations

- The Chairman send a letter and this report to the Ministers of Health and Long-Term Care, York Region Members of Parliament and York Region Members of Provincial Parliament to:
  - a) Seek commitment from senior levels of government to continue collaborative efforts and funding to provide more long-term care beds in York Region, reflecting the forecasted and unmet need for long-term care beds as detailed in this report.
  - b) Advocate and support the need for more affordable senior-friendly housing options and improve access to health and social services to support seniors to live safely in their own homes for longer.
- The Regional Clerk forward this report to the local municipalities, Local Health Integration Network, Ontario Health Teams in York Region, Advantage Ontario, Ontario Long-Term Care Association, Association of Municipalities of Ontario, Human Services Planning Board of York Region and York Region Community Partnership Council.

### 2. Summary

The forecast of seniors' housing needs and long-term care capacity in York Region is an action item identified in <u>York Region's 2019 to 2023 Strategic Plan</u> and the <u>York Region Seniors Strategy</u> approved by Council in <u>November 2016</u>. This report provides a forecast by highlighting the key findings of the York Region Long-Term Care Capacity Needs Assessment Study (summarized in Attachment 1). These findings will inform the update of the Seniors Strategy in 2021. The report also highlights initiatives and partnerships underway to increase support for senior populations, while responding to challenges created by the COVID-19 pandemic.

#### **Key Points:**

 Between 2016 and 2041, York Region's senior population is forecasted to grow from 161,910 to 425,000 people representing an increase of 162.3% and creating an urgent need for more long-term care beds and senior friendly housing

- The rapid growth of the senior population is projected to result in an unmet need of 14,954 long-term care beds across the Region by 2041
- The needs of seniors cannot be served by long-term care alone, and there is a significant need for additional housing options for seniors, including purpose-built rental and condominiums, and a range of supports to help seniors age in place
- Many York Region seniors own their own homes and have equity to leverage housing options that will enable them to age in place, but finding suitable and affordable options to age in place in York Region is becoming more difficult
- Seniors with low household incomes, older seniors (75 years of age and older), and renting seniors face the greatest housing affordability challenges and spend a higher than ideal proportion of their income on housing
- Funding, collaborative action and new approaches to long-term care, combining housing and support services, are needed for change
- As the Region works to update its Seniors Strategy, it is also actively working on many initiatives to support program delivery and policy planning for advancing seniors' needs in their communities

### 3. Background

## Seniors' housing needs change as they age and they require access to a range of safe, affordable housing options

Seniors' housing needs depend on their health status, what they can afford and the housing and supports available to them. A one-size-fits-all approach does not work. Housing options range from living completely independently in a home that is owned or rented, living independently but with some in-home and community supports, living in a retirement home with a scalable level of assistance and service, and full assisted living or long-term care. Information on additional types of supportive housing is the subject of another report included on the November 5, 2020 Committee of the Whole agenda.

Some seniors can maintain an independent lifestyle well into their 90s, while others may require supports, such as those listed below, to remain safely in their homes:

- Meal preparation, home maintenance and modified recreation options
- Mobility aids
- Assistance with transportation
- Help with personal care such as bathing and dressing
- Support with managing finances
- Memory care, as cognitive challenges or dementia progress

In some cases, a senior may decide to renovate their home to improve accessibility and support their activities of daily living. In other cases, a senior may move to another home that is easier or less costly to maintain and closer to services and amenities located in a complete

community. Other options are to move to a home where living space is shared with others, such as in a co-housing, home share or co-ownership arrangement, or to access housing and services together through a hub or campus of care development.

These findings are consistent with the <u>Getting Better with Age</u> report that reviewed senior-friendly housing options, including built form adaptations and complete communities to raise awareness that both type of community and home impact quality of life as individuals age.

## The landscape surrounding long-term care, support services and housing options is complex

The intricate combination of the types of housing and support services needed for seniors makes the continuum complex and multifaceted. System navigation is regularly reported as a challenge since there are multiple players and access points. The range of housing options available to a senior is about more than just a dwelling; as such, services to support independent living are critical. Having access to the right type and amount of community support services makes the difference for many seniors in being able to delay or avoid long-term care.

All long-term care homes are licensed or approved, and funded by the Ministry of Long-Term Care and governed by the *Long-Term Care Homes Act*, 2007. Municipal retirement homes established before the Act came into effect provided some health supports, focusing more on housing and social/recreational supports. Today's long-term care homes are health facilities that provide complex health care. Residents currently admitted o York Region's two municipally-run long-term care homes are increasingly frail with multiple medical conditions, dementia and/or behavioural issues. This is likely to continue well into the future as the population ages and lives longer.

Currently, Local Health Integration Networks are responsible for planning, coordinating, integrating and funding health services at the local level, including services provided through hospitals, home and community care services, community health centres and long-term care homes. All applications, waitlist maintenance and admission to long-term care homes are arranged by Local Health Integration Networks.

Ontario Health Teams are groups of health care providers and organizations, including hospitals, primary care providers, community support service providers, emergency health services and long-term care homes that are accountable for delivering a full and coordinated continuum of care to a defined geographic population. As the Province dissolves Local Health Integration Networks, it is expected that Ontario Health Teams will assume certain home and community care functions, and potentially include administering funding and managing resident placement into long-term care homes in their respective catchment area. Long-term care homes are an integral part of the continuum of care and must be a key part of every Ontario Health Team, given their deep connections within health care, where their expertise and knowledge can be leveraged.

## The Ontario government has acknowledged unmet community needs have contributed to system pressures on hospitals and long-term care homes

Ending hallway medicine is a key priority of the provincial government. Seniors are more prone to crisis situations if they require more supports for personal care and tasks of daily living. Long waitlists for assisted living and long-term care often result in seniors living unsupported in the community for longer than they should. In these cases, it is not uncommon for seniors to call 911 for non-emergency issues, only to end up in hospital, often too frail to return home. In the absence of other suitable options, the realities of aging can drive demand and costs for emergency services to levels that are unsustainable.

Currently, there are 3,727 long-term care beds in the Region, with the types listed in Table 1 below.

Table 1
Long-Term Care Bed Type and Number

Туре	Description	Number of Beds
Long Stay	Accommodation for an indefinite period of time	3620
Short-stay and Respite	Beds for a specified time or for caregiver relief	17
Interim	For patients released from hospital while they wait for permanent accommodation	32
Convalescent	For individuals requiring time to regain strength after a hospital stay	48
Veteran	For residents who qualify for assistance based on service in the armed forces, income and health	10  3,727 total

## So far the Province has committed 892 new long-term care beds in York Region, as part of its program to add 30,000 new beds in Ontario over the next 10 years

As part of the commitment to ending hallway medicine, the Province of Ontario accelerated its commitments to modernize and build a safer and stronger long-term care system, investing \$1.75 billion over the next five years and adding 30,000 new long-term care beds over the next 10 years.

Long-term care is defined as permanent accommodation for individuals who need 24-hour supports and personal care via on-site supervision. To date, 892 of those beds have been allocated to York Region (124 new beds to the City of Vaughan, 256 to the City of Markham, 192 to the City of Richmond Hill and 320 to the Town of Whitchurch-Stouffville). However, as discussed later in this report, York Region was already short 2,000 beds in 2019, and ten years from now, even counting the 892 beds committed to date, York Region will be short by nearly 15,000 beds.

The Region has not applied for new beds for either of its two municipally run homes. While the Region recognizes the need for additional beds, the Region has operated its two long-term care homes for many years and is currently not seeking to add additional homes to its portfolio.

## Council directed staff to forecast long-term care bed needs in York Region to help plan for and respond to the needs of the Region's aging population

To help plan for and respond to the needs of the Region's aging population, Council approved the York Region Seniors Strategy in November 2016. The Seniors Strategy set the course for actions the Region can undertake to best support the aging population over the next 10 to 20 years. One of the Strategy's action items is to advocate for improved policy planning and decision-making for long-term care beds in York Region. The Corporate Strategic Plan builds on this action by adding a forecast for long term care beds in York Region as a key activity for 2019-2023, including the required number, type and location.

In 2019, the Region commissioned a study (summarized in Attachment 1) to better understand the growing need for seniors' housing options and the existing and forecasted unmet need for long-term care. This report provides a highlight of the study's key findings.

### 4. Analysis

#### Growth in the Region's aging population creates an urgent need for more longterm care beds

The York Region Long-Term Care Capacity Needs Assessment Study showed that York Region's population is increasing and that seniors are the fastest growing demographic. From 2006 to 2016, younger seniors (aged 65 to 74 years) and older seniors (75 years of age and older) grew at a rate of 41.4% and 34.9% respectively. This growth among seniors is forecasted to increase by 162.3% by 2041, with the sharpest growth in the northern municipalities of the Town of Newmarket, Town of Aurora, Town of East Gwillimbury and Town of Georgina. This is illustrated in Table 2.

Table 2
Projected Senior Population (65 years of age and older) Counts and Proportions:
York Region and Local Municipalities; 2016 - 2041

	201	16	204	1	# Change	% Change
	#	%	#	%	2016 - 2041	2016 - 2041
York Region	161,910	100	424,754	100	262,844	162.3
Southern Municipalities	121,860	75.3	314,599	74.1	192,739	158.2
Northern Municipalities	40,050	24.7	110,155	25.9	70,105	175

Furthermore, seniors are living longer, and as they age, they often require higher levels of care. Since long-term care beds are an essential option for those who can no longer live independently in their own homes, pressure on supportive housing options, such as long-term care, will continue to increase.

York Region has 28 long-term care homes, with 14 of these homes operated by for-profit organizations, 12 homes operated by non-profit organizations, and two municipal homes operated by the Region, Maple Health Centre in the City of Vaughan and Newmarket Health Centre in the Town of Newmarket (the Homes). In April 2020, Maple Health Centre had 473 people on the waitlist for a basic bed (two people per room), and Newmarket Health Centre had 492 people on the waitlist for a basic bed. The total number of people on the waitlist for long-stay beds (basic and private) at Maple Health Centre and Newmarket Health Centre was 1,675, which represents 872% of capacity. This is an increase from the previous year, when the number of people on the waitlist on April 30, 2019 was 1,502.

## The Region is currently short by 2,000 long-term care beds and by 2041 that shortage will climb to almost 15,000

The capacity needs assessment study determined the future need for long-term care beds by looking at the forecast population aged 75 years or older, existing waitlists, planned and known supply including the newly committed 892 beds, and provincial averages for the number of beds per 1,000 individuals aged 75 years or older. This data projects a sharp increase in the number of beds needed by 2041.

As of October 2019, there were 5,032 individuals on the Central Local Health Integration Network waitlist for placement in the Region's 3,727 beds. Most of the applicants were waiting for a long-stay bed (98.8%), with the remaining waiting for a short-stay bed (1.2%). To meet the provincial average of 80 beds per 1,000 individuals aged 75 years or older, York Region needed an extra 2,000 beds in 2019. This number is forecasted to grow to 2,500 by 2021, over 8,000 by 2031, and almost 15,000 by 2041. While the 892 new beds committed to

York Region were considered in the forecast, further analysis shows they will not be enough to offset this growing demand.

The number of people waiting for a bed will continue to be far greater in the southern municipalities. By 2041, the need for additional beds is expected to reach over 11,000 in the southern municipalities (City of Vaughan, City of Markham, City of Richmond Hill), and 3,500 in the northern municipalities (Town of Whitchurch-Stouffville, Town of Aurora, Town of Newmarket, Township of King, Town of Georgina and Town of East Gwillimbury). A higher concentration of the Region's pre-seniors (age 55 to 64), however, live in the northern municipalities where future demand will grow, and where there are fewer long-term care homes. For example, out of the 3,727 long-term care beds in York Region, 2,433 are located in the southern municipalities and 1,294 beds are located in the northern municipalities.

To further illustrate the geographic locations of the 28 long-term care homes in the Region, please see Attachment 2.

## The study found that most York Region seniors own their own homes and have equity to leverage a wide range of housing options so they can age in place

Most seniors in York Region in 2016 owned their own homes (86.6%) and had moderate to high incomes and equity to put toward retirement. 2016 Census data shows 74.2% of seniors living in York Region who own a home are mortgage free. Due to their income levels, these seniors are able to afford more private home care and supports if needed, and a wider range of housing options, such as retirement home fees.

In 2016, 76.9% of owned dwellings were single-detached or semi-detached homes. This type of housing may be ideal for larger households or when raising a family but can be more costly and difficult to maintain for a senior. Even with the benefit of income and equity, it is challenging to find suitable housing that is owned, and maintains or grows its value as an investment for those seniors who would prefer to remain homeowners.

### While the growing senior population has increased the need for more seniorfriendly housing, options are scarce

The study found that the growing senior population has increased the need for senior-friendly housing, including options catered to a diverse mix of price points, accessibility needs and service levels, and ranging from in-home and community supports to full assisted living.

Condominiums appeal to seniors because they are more accessible, have lower maintenance obligations for the home owner, and are usually more affordable than a single detached home, but supply across the Region is scarce. In 2016, York Region had 24,935 condominium units with the greatest supply in the southern municipalities (89.9% located in the City of Richmond Hill, City of Markham and City of Vaughan). In contrast, there are few options for condominium investment in the Town of Whitchurch-Stouffville, Town of East Gwillimbury and Town of Georgina.

Life lease housing is another housing type that is appealing to seniors, falling in between ownership and rental housing. The buyer purchases the "right to occupy" a unit, rather than owning the unit outright, and sells the "right" back to the life lease corporation when they

move out. In this way, the resident can build on their equity investment, and the purchase price is lower than buying title. The life lease corporation can also restrict occupancy; such as that the units may only be occupied by seniors. Life lease is not common in York Region with just 510 units located in the Town of Aurora, City of Markham and the Town of Whitchurch-Stouffville.

Seniors who do not own their own homes or who want to downsize are attracted to the rental market. The primary rental market includes self-contained units whose purpose is to house tenants, including purpose-built rental apartments and townhouses. The secondary rental market refers to housing that was not built with the purpose of being rental property and is rented through private homeowners.

#### York Region has the lowest proportion of rental housing in the Greater-Toronto-Hamilton Area

At 14%, York Region has the lowest proportion of housing stock that is rental in the Greater Toronto-Hamilton area with a total of 50,340 rental units. In 2019, the vacancy rate for rental housing in York Region was 1.2%, well below what is considered the healthy rate of 3%. Further details are presented below in Table 3.

Table 3
Greater Toronto-Hamilton Area Rental Stock, 2016 and Associated Vacancy
Rates, 2019

Location	Percentage of total housing (%)	Vacancy Rate (%)
York Region	14	1.2
Durham Region	19	2.5
Halton Region	19	1.9
Peel Region	24	1.2
City of Hamilton	32	3.9
City of Toronto	47	1.5

Much like the market for condominiums, it is not just seniors who seek rental options. Families who are priced out of the home ownership market are competing with seniors for the limited supply of rental housing. Since only a fraction of total rental housing supply is actually suitable for seniors, it is more difficult for seniors to find rental dwellings.

The majority of the Region's purpose-built rental stock is located in the City of Markham, City of Richmond Hill and the Town of Newmarket. These municipalities, in addition to the City of Vaughan, also hold 71.2% of the more expensive secondary rental market. In 2016, there were 44,513 secondary rental market dwelling units, which is 88.4% of the Region's rental supply. Seniors outside these municipalities may need to relocate to find purpose-built rental options, taking them away from familiar social supports. Alternatively, they may choose to spend more than they can afford on other housing options, putting them at risk of crisis.

In recognition of the need for more purpose-built rental units, York Region Council approved a development charge deferral pilot for 225 rental units in the Town of Newmarket in <a href="November 2013">November 2013</a>. The success of this pilot resulted in Council approving a new development charge deferral policy in <a href="October 2019">October 2019</a> for up to 1,500 purpose-built rental units over three years. There has been take-up of this new policy in The Town of Newmarket as well as three other agreements in 2020, and exploratory interest from development proponents throughout the Region.

#### More affordable housing options are needed for seniors with lower incomes

Incomes of senior households are traditionally lower than average household incomes, as most seniors rely on retirement income after age 65. The study confirmed this trend for York Region. In 2015, 56.2% of older seniors (75 years of age or older) had incomes below \$65,363 compared to 25.9% for non-senior households.

It is generally recommended that housing costs not exceed 30% of gross income, so that sufficient income remains for food, transportation and other necessities. Those spending 50% or more are considered to be at risk of homelessness. According to Statistics Canada Housing affordability data from 2015, many York Region seniors with low income are spending a higher than recommended amount of income on housing. Further details are described in Table 4, which highlights how many total senior households spent 30% or more of their income on housing, followed by a deeper dive to show how many of those total households spent 50% of income on housing.

Table 4

Percentage and Number of York Region Seniors who spent 30% and 50% of income on housing, 2015

Percentage	Younger Seniors (Aged 65 to 74 Years)	Older Seniors (Aged 75 Years and older)
30%	56.6% (9,830 households)	53.2% (9,710 households)
50%	28.2%	21.9%

	Younger Seniors	Older Seniors
Percentage	(Aged 65 to 74 Years)	(Aged 75 Years and older)
	(4,989 households)	(3,999 households)

Seniors with lower incomes who face high average retirement home fees, long wait lists for community housing, and limited supply of affordable rentals are at greater risk of crisis.

## Additional community housing with on-site support services are needed to help low-income seniors unable to afford retirement homes

Community housing is essential for low-income seniors who are struggling to find affordable rental housing, but subsidized rental has long waitlists of approximately seven years and limited supply across York Region. In 2019, there were approximately 2,877 community housing units dedicated for seniors, of which 2,064 were subsidized. There were 8,957 senior households on the Region's Centralized Wait List for a subsidized unit, which represents 52% of all households on the waitlist. More community housing supply for seniors is needed, however, so is enhanced funding to provide the health and social support services as an essential component to make this option work.

While retirement homes would provide a suitable alternative to community housing, allowing many seniors to live somewhat independently, retirement home options are generally not affordable for moderate- to low-income seniors. Retirement homes provide supports ranging from meals, recreation and social programming to full assisted living supports for personal care and medical oversight.

There were 3,800 retirement home units in York Region in 2019 and the average monthly fee for accommodation was \$4,628. These fees increase when service levels are scaled up. Because of the higher costs of retirement homes, households need moderate to high incomes (\$65,364 or more) and preferably home equity to finance the higher cost of retirement home living, which costs on average, \$55,536 per year in fees. The study showed that 56.2% of older seniors (aged 75 years or older), or 18,260 households have incomes below \$65,364, making it very difficult for almost half of older seniors to afford this option.

Availability also varies with 68.4% of total retirement home apartments located in the cities of Vaughan, Markham and Richmond Hill. This is not ideal as it may mean a senior from outside these communities would need to relocate further away from family and friends to access this option.

#### The global pandemic brought attention to long standing issues within the longterm care sector

In response to the deaths in Ontario Long-Term Care Homes, the Province recently launched an independent commission into COVID-19 and the Long-Term Care sector. The commission will investigate how COVID-19 spread within long-term care homes, how residents, staff and families were impacted, and the adequacy of measures taken by the

Province and other parties to prevent, isolate and contain the virus. Staff anticipate reporting to Council early in the new year with a proposed submission to the commission.

## The Province is investing in homes impacted by the reduction in occupancy numbers as a result of directive changes

The impact of COVID-19 and associated directive changes for physical distancing and infection prevention and control has affected some bed capacity at certain long-term care homes in York Region. Since the Province is no longer permitting more than two residents per room, homes that have resident rooms with three to four beds (ward-style rooms) can no longer fill all those beds. As such, the 28 long-term care homes located in York Region are estimating a 4% loss in bed capacity: 163 beds in York Region overall of which 160 beds are lost in the northern municipalities alone. These beds will remain out of service until the COVID-19 pandemic has passed, or until ward-style rooms are replaced with newer one- and two-bed designs.

As a result of the COVID-19 impact on long-term care homes and the new directive changes for physical distancing and infection prevention and control, the Province is investing \$40 million to support homes impacted by the reduction in occupancy numbers and who are also incurring staffing and other operating costs. As the sector has been directed to stop admissions to larger ward style rooms, a key source of income for each operator will be impacted. This funding will help stabilize homes through the transition to lower occupancy rooms.

To further support long-term care homes, the ministry is making a number of new investments to enhance prevention and management of outbreaks in homes. These include \$405 million for prevention and containment measures, \$61.4 million in new funding for small scale capital and physical infrastructure renovations to support improved infection control conditions, and \$30 million for infection prevention and control personnel and related training for new and current staff. The prevention and containment funding will continue until the end of the fiscal year to help homes prevent and rapidly manage outbreaks. Since March, the government has committed over \$797 million to support various COVID-19 emergency measures in long-term care homes.

Maple Health Centre and Newmarket Health Centre are currently receiving containment funding on a monthly basis and as of September 2020, a total of \$361,200 has been received. On September 29, the Homes were notified they would receive an additional \$140,800, bringing the total to \$502,000. The province has not indicated the total amount of future funding the Homes are eligible for, however, the Homes will be submitting applications for provincial and federal infrastructure grants to support improved infection and prevention control measures.

### Maple and Newmarket Health Centres respond to the challenges of COVID-19

COVID-19 has created unique challenges and vulnerabilities for the Region's two Homes. The increased demand for screening and testing protocols to meet the highest infection prevention and control standards has been a massive undertaking and has required enhanced staffing and supplies to facilitate the realities of a constantly changing shift-work

staff base. For visitor policy changes, staff were redeployed from other areas of the Corporation to assist with virtual family visits through Skype and FaceTime, and facilitate outdoor and indoor visits. Dining protocols also changed and required more one-to-one support for residents.

The 2021 budget submission will include requests for temporary long-term care staffing to bolster the workforce and sustain the new infection and prevention control measures within the Region's long-term care homes.

## Funding, collaborative action and decision making are urgently needed for change

New long-term care beds will ease pressures on community health and emergency services so they can be ready for an aging population. While more long-term care beds are required to maintain the service levels necessary to meet the needs of seniors who are living longer with complex challenges, so too are innovative service options that galvanize partners to combine assets and work to achieve change together.

No one organization or service provider can improve the situation alone. The individual roles of the private sector, community partners and government should each be leveraged to lend value and expertise. A collaborative approach, along with increased funding and resources, can incentivize new developments and encourage innovative options to address complete communities, relieve system pressures and improve the health, safety and wellbeing of York Region residents.

This report recommends the Chairman to write a letter advocating to seniors levels of government for:

- Funding and commitment to continue their collaborative efforts and funding to provide more long-term care beds in York Region, reflecting the forecasted and unmet need for long-term care beds
- More affordable senior-friendly housing options and improve access to health and social services to support seniors to live safely in their own homes for longer

## A new approach to long-term care, combining housing and support services, is necessary

Meeting the future need for long-term care beds, which is projected to increase by over 700% percent in 20 years, is likely out of reach. However, with this challenge comes an opportunity to move away from the traditional way of doing things, to be mindful of the entire continuum of care and the type of programming and services that are provided so that people can be allowed to age-in-place in their own homes and communities with dignity.

Recognizing global trends, best practices and fiscal pressures associated with an aging population, there is opportunity to support the changing demographic by delivering new, innovative and expanded housing and support services combined together to promote aging at home, provide more efficient and sustainable operations, and strengthen seniors' sense of community as they age.

# Seniors consistently report they would prefer to age in place in their own home or community for as long as possible, and many can do so safely with appropriate support services in place

Specifically, seniors require integrated housing and support services and help to navigate the complex system to allow them to comfortably and effectively age in place. Emergency services are especially impacted by non-emergency calls to 9-1-1 for situations where seniors do not know who else to call for needs that would be better served by a community support service.

Home care and support services include a range of services from basic assistance for home maintenance through to personal care. York Region is part of the Central Local Health Integration Network, whose community care program provides approximately 40,000 individuals with home care services daily. In 2019, there were 16 high-needs patients waiting for personal support services, and 117 low-to-moderate needs patients waiting for services. While publicly funded home and community care is mostly able to keep up with current demand, the projected increase of younger seniors (64 to 75 years) and older seniors (75 years or older) indicates that the need for homecare will significantly increase.

Housing models that integrate supports have become popular and are most effective. A campus of care is one example of an aging-in-place continuum of care that combines a range of housing options with built-in support services and healthy lifestyle amenities. In a campus of care, seniors can age in place and enjoy the comfort and security of home and community all in one location.

Another common option is the "hub and spoke" service model for support services. In this model, the service location could be in a seniors' residential building, supporting the residents of the building but also residents in the surrounding neighbourhood. This is the model envisioned by Council in approving the seniors' health and wellness hub for its Unionvilla affordable housing development at 4300 Highway 7 in the City of Markham.

Given the high demand for long-term care beds in the Town of Newmarket, as well as its geography and proximity to surrounding rural communities, this location, as suggested in the study, could potentially serve as a care hub for the northern areas of York Region.

## The Region continues to champion initiatives to support program delivery and policy planning for advancing seniors' needs

Staff continue to work on updating the seniors' strategy that was initially targeted for 2020 but has been delayed to 2021 because of COVID-19. The findings of the needs assessment study, as well as the new challenges exposed by COVID, will inform the updated strategy.

In the meantime, the Region is actively working on many initiatives to support program delivery and policy planning for advancing seniors' needs in the community:

 The Region is collaborating with the Ontario Health Teams in York Region with seniors as a target population for year one development. The Ontario Health Team tables are examining issues around system navigation and vulnerabilities which cause seniors to fall into crisis.

- The partnership between York Region, Unionville Home Society and Minto Communities to build a new affordable seniors housing building at 4300 Highway 7 in the City of Markham has broken ground to construct approximately 260 affordable seniors' rental apartments with a target move-in date of end of year 2022, along with a health and wellness community hub for seniors.
- Close collaboration between York Region and United Way of Greater Toronto through the <u>COVID-19 Community Coordination (3C) initiative</u> continues to help get resources to initiatives that are responding to social issues arising from COVID-19. Through this partnership and collaborative planning, 300 vulnerable seniors living with low income have received fresh and frozen food choices and shopper services.
- Enhanced Housing and Homelessness supports implemented wellness checks with 287 seniors living in 12 community housing locations. Housing Services provided referrals to programs and resources where tenants identified a need for support.
- York Region's Community Paramedicine team offers a highly valuable and connected
  frontline service and is preparing to re-integrate Community Paramedicine Programs,
  including Home Visits and Clinics (e.g.CP@Clinic) that were suspended due to
  COVID-19. The programs have been adapted due to COVID-19 to ensure safety of
  participants and paramedics, while continuing to provide support to residents. As well,
  the paramedic referral program continues to support seniors who are identified on
  911 calls as needing further supports (health or social)

## Findings support the Healthy Communities priority set by Council in York Region 2019 to 2023 Strategic Plan

The Healthy Communities priority in the 2019 to 2023 Strategic Plan focuses on the health, safety and well-being of the Region's residents through improving access to health and social support services. Increasing the supply and affordability of seniors housing options and community care services, including long-term care beds, will provide York Region seniors access to suitable supports as they need them to improve health and prevent crisis.

## 5. Financial

There is no financial impact at this time.

## 6. Local Impact

The Region is sharing these findings along with Attachment 1 and 2 to assist with advocacy, to support applications to both increase the supply of and funding for long-term care beds and to encourage an Age Friendly Complete Communities approach to developing housing for the aging demographic. If the combination of housing options, long-term care beds, and initiatives to support program delivery and policy planning for advancing seniors' needs is addressed, residents of all municipalities will be able to age in place with greater flexibility, affordability and access to services to keep them supported in the community for longer.

#### 7. Conclusion

The supply of long-term care beds in York Region must increase to keep up with the demands of the aging population. To achieve a greater outlook for York Region seniors who need long-term care, the Region should continue to use its influence to advocate where impact can be made and encourage others to do so where they are able.

There is also significant opportunity to diversify the housing stock in the Region and consider support services so more seniors are able to age in place in their own homes for longer. The availability of senior friendly accommodation varies across York Region and may result in a senior having to leave their own community to find housing options that meet their needs. Insufficient supply of suitable housing options and support services can result in seniors living in the community without financial security and wellbeing, which can lead to crisis.

Across the continuum of housing options for seniors, more supply is needed at lower to moderate price points including affordable retirement home options, purpose-built rental and community housing. Home share, cohousing and campus of care models should be explored as part of the solution as lower income seniors without home equity have very few options.

For more information on this report, please contact Lisa Gonsalves, General Manager, Paramedic and Seniors Services at 1-877-464-9675 ext. 72090. Accessible formats or communication supports are available upon request.

Recommended by: Katherine Chislett

Commissioner of Community and Health Services

Approved for Submission: Bruce Macgregor

Chief Administrative Officer

October 16, 2020 Attachments (2) #11539918



In 2019, York Region commissioned a study to better understand the growing need for seniors' housing options and the existing and forecast need for long-term care beds.

The study illustrates the integrated relationship between senior friendly housing options, long-term care and other community supports, especially as they relate to challenges a senior may experience throughout the aging journey.

## **KEY FINDINGS**

- Many York Region seniors own their own homes and have equity to leverage housing and support services to enable them to age in place; but finding suitable and affordable options in York Region is becoming more difficult
- Despite the high number of seniors who own their own homes, the study highlighted that many senior households spend a higher than ideal proportion (over 30%) of their income on housing
- Seniors living in unaffordable or unsuitable homes in the community are more prone to crisis and can end up in hospital or on waitlists for long-term care
- York Region does not have enough supply of long-term care beds or suitable housing options for seniors, including purpose-built rental and condominiums
- The gap between supply and demand for longterm care beds will widen if the supply of beds across the Region is not increased



The growth of the Region's aging population creates an urgent need for more senior friendly housing, including more long-term care beds.

From 2006 to 2016, the number of households in York Region grew at a faster rate than the population overall, a trend often observed in aging populations.

While the Region's southern municipalities had higher numbers of younger seniors (65 to 74) and older seniors (75+), Newmarket, Aurora, East Gwillimbury and Georgina had higher proportions of pre-seniors (55 to 64), indicating these communities will likely see a sharp increase in the senior population in the near future.





### Seniors' housing needs change as they age and require access to a range of safe, affordable housing options.

A senior's housing need depends on their health status, what they can afford and the housing and supports available to them. A range of more senior friendly housing options is needed, including condominiums, purposebuilt rental housing, community housing, life leases, and affordable retirement homes. There is also a need to explore innovative models such as shared living, coownership, hubs and campuses of care – where services are integrated with housing and can be easily accessed as needed.



Assisted Living

### Services to help a senior age in place are also essential to the housing mix.

Some seniors can maintain an independent lifestyle well into their 90s, while others may require supports such as those listed below to remain safely in their homes:



Meal preparation



Assistance with transportation



Mobility aids



Help with personal care such as bathing and dressing



Home maintenance



Support with managing finances



Modified recreation options



Memory care, as cognitive challenges or dementia progresses



#### **HOMEOWNERSHIP**

There is a need for more condominium developments, especially in northern York Region. Options to downsize are important for many York Region seniors who can afford to own but need more choice of investment.

This housing type is a financial investment and generally retains or grows equity with time. Most owned dwellings in the Region are single detached or semi-detached homes. This may not be the most appropriate dwelling type for seniors as they age, as they are often less accessible due to the presence of stairs and the need for more maintenance both inside and outside the home. This type of housing is more likely to be located in suburbs, further away from transit.

#### Additional suite of supports and services that may be required for seniors to remain at home:

- Home modification/ adaptation
- Snow removal assistance
- Home repair assistance
- Transportation and shopping assistance
- Housekeeping
- Meal preparation
- Medication management
- Home and community care

#### Supply

- In York Region, most seniors own their own homes (86.7%)<sup>3</sup>
- 76.9% of dwellings owned by seniors in York Region are singledetached or semi-detached homes<sup>4</sup>
- There were 24,935 condominium apartment units in York Region, which is 8.2% of the total ownership stock<sup>5</sup>
- Condominiums offer large benefits to seniors who want to downsize to a more accessible or easier to maintain home
- Life lease offers a hybrid between renting and owning. The purchaser buys the right to occupy the home instead of the home itself. There are 510 lifelease units in York Region across 5 seniors communities<sup>6</sup>

#### Demand

- 88.8% of younger senior households (65 to 74) owned their own home and 40% of retirees are planning to move and/or downsize from their current home<sup>7</sup>
- 16,876 senior owners in York Region are planning to downsize in the near future<sup>8</sup>
- Of the 24,935 total condominium apartment units available in York Region, 10,020 of these units (40.2%) are occupied by young owners who are not seniors<sup>9</sup>
- Based on these data, it was estimated that there are 884 condominium units available per 1,000 younger seniors who intend to move in York Region<sup>10</sup>
- Current supply of condominium units is not enough to meet the demand

### Geography

**89.9%** of condominiums were located in Vaughan, Markham and Richmond Hill.<sup>11</sup>

**All available** life lease properties were located in Markham, Stouffville and Aurora.



### PRIMARY AND SECONDARY RENTAL HOUSING

Seniors need more purpose built rental housing as an affordable and flexible lower maintenance housing option.

York Region has a total rental supply of 50, 340 units. The primary rental market consists of units in purpose-built rental structures and is often suitable for seniors who

are looking to downsize. In many cases, primary rental properties offer more accessibility, are more affordable and require minimal maintenance. Primary rental options are more likely to be closer to transit. The secondary rental market is defined as any rental property with only one or two self-contained residential rental units within dwellings or within structures accessory to dwellings, including single or semi-detached homes and second floor or basement apartments. The secondary rental market offers more supply but is generally more expensive.

#### Additional suite of services that may be required for seniors to remain at home:

- Transportation and shopping assistance
- Housekeeping

- Meal preparation
- Medication management
- Home and community care

### Supply

Primary rental supply:

- 5,827 purpose-built market rental units in the Region in 2018<sup>12</sup>
- Average market rent for a purposebuilt apartment was \$1,268 in 2018<sup>13</sup>

Secondary rental supply:

- 44,513 secondary market rental dwellings in York Region in 2016, making up 88.4% of all rental dwellings<sup>14</sup>
- The average rent for secondary market unit was \$2,170 in 2019<sup>15</sup>

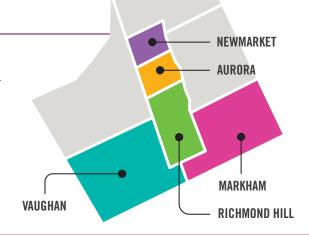
#### **Demand**

- In comparison to the provincial average of 933 primary rental apartments per 1,000 younger seniors in Ontario<sup>16</sup>, York Region has only 122 primary rental apartments per 1,000 younger seniors, indicating the gap between demand and supply<sup>17</sup>
- A healthy vacancy rate for rental housing is 3%. In 2019, the vacancy rate was 1.2%, less than half of what is considered a good balance between supply and demand.<sup>18</sup>

### Geography

**89.1%** of the primary rental market stock was located in Markham, Richmond Hill, Newmarket and Aurora.<sup>19</sup> This further indicates there are limited options outside of homeownership suitable for seniors to age in place.

**71.2%** of secondary rental market units were located in Vaughan, Markham and Richmond Hill,<sup>20</sup> indicating there are very few rental options outside of these three municipalities.





### **COMMUNITY HOUSING**

Low income seniors are struggling to find options they can afford, since subsidized community housing supply is low and waitlists are approximately seven years.

Community housing is defined as housing units provided by the non-profit and public sector, where monthly rental rates are subsidized. Community housing is often the only option available for seniors with low incomes who cannot find other affordable purpose built rental options.

#### Additional suite of services that may be required for seniors to remain at home:

- Transportation and shopping assistance
- Housekeeping

- Meal preparation
- Medication management
- Home and community care

### Supply

- 7,696 total community housing units in York Region<sup>21</sup>
- 2,877 dedicated community housing units for seniors in 2019<sup>22</sup>
- 2,064 of these units were subsidized<sup>23</sup>
- 97.3% of units were one- and two-bedroom<sup>24</sup>

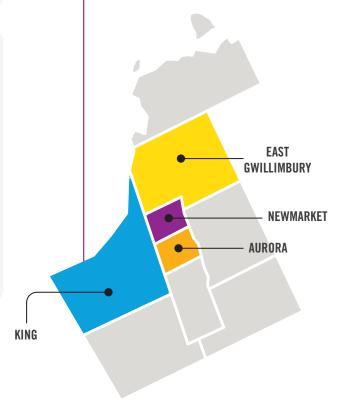
### Demand

- There are 8,957 senior households on the Centralized Wait List for a subsidized community rental housing unit in York Region which accounts for 52% of all households on the Centralized Wait List<sup>25</sup>
- Seniors wait an average of seven years before they successfully receive placement into a community housing unit<sup>26</sup>
- There were 332 community housing units per 1,000 York Region low income seniors who rent and spend 30% or more of income on shelter<sup>27</sup>

#### Geography

**67.3%** of subsidized housing units for seniors were located in King, Newmarket, East Gwillimbury and Aurora.<sup>28</sup>

**73.6%** of seniors with low incomes reside in Vaughan, Markham and Richmond Hill.<sup>29</sup>





### **ASSISTED LIVING**

More assisted living housing options are needed for lower income older seniors who require enhanced care and services, but who do not yet qualify for long-term care.

Assisted living is a service that is predominantly targeted at seniors with moderate to severe frailties who are not yet in need of long-term care, who would benefit from retirement home living but are generally not able to afford the fees. It can be provided through for-profit, as well as not-for-profit providers. Assisted living provides services to individuals whose needs cannot be met through homecare.

#### Additional suite of services that may be provided or required in some homes:

- Personal support
- Social, recreational or educational services
- Housekeeping
- Meal preparation
- Medication management
- Money management

### Supply

- The Central Local Health Integration Network provides Assisted Living Services for High Risk Seniors to a number of seniors' housing developments and individual seniors in their homes
- 534 households in York Region received Assisted Living services for High Risk Seniors through the Central Local Health Integration Network program in 2019<sup>30</sup>

#### **Demand**

 205 households waiting for Central Local Health Integration Network Assisted Living services in 2019<sup>31</sup>

### Geography -

**44%** of households who received services through the Central Local Health Integration Network's Assisted Living Program were located in Richmond Hill.<sup>32</sup>

The remainder were located in:

Markham (13%)

Vaughan (10%)

Georgina (9.5%)

Newmarket (8.6%)

Stouffville (5.4%)

King (5.2%)

Aurora (4.3%)





### **RETIREMENT HOMES**

Retirement homes provide an important level of accommodation and service for the market, but affordable options are needed for seniors with low to moderate incomes.

Retirement homes are residential facilities built and managed by private or non-profit organizations. They provide rental accommodation combined with a variety of services which can include personal supports. The retirement home model offers good integration of housing and services but it is not subsidized, which means monthly fees are generally out of reach for seniors without equity to leverage from a home.

## Additional suite of services which are available through retirement homes and help seniors to age in place:

- Meals
- Social and recreation therapies
- Assistance with bathing, personal hygiene, dressing or mobility

- Dementia care
- Incontinence care
- Doctor, nurse or pharmacist on site to provide health services or administer medication

#### Supply

- There were 3,800 retirement home spaces in 39 residences in York Region as of 2019<sup>33</sup>
- 3,751 residents were living in these spaces<sup>34</sup>
- Monthly fees start at approximately \$4,000 per month for accommodation and services and will scale up based on level of care needed<sup>35</sup>

#### Demand

- In 2016, there were a total of 13,555 high-income renters, as well as moderate- and high-income owner households with a primary maintainer aged 75+ years<sup>36</sup>
- Based the Survey on Disabilities, 28.2% of households aged 75+ years in Ontario had a member who experienced difficulty walking, using stairs, using hands or doing other physical activities<sup>37</sup>
- This suggests there were 3,823 older senior households who could afford moving to a retirement home based on their equity, income and health status<sup>38</sup>
- York Region had 994 retirement home units per 1,000 income qualified seniors with frailties, compared to 1,162 units per 1,000 income qualified seniors with frailties in Ontario<sup>39</sup>
- In 2018, there were 3,800 retirement home units in York Region.
   Although this is still below the provincial average, there is enough retirement home supply to meet demand for those who can afford this option

### Geography

**68.4%** of retirement home units were located in Vaughan, Markham and Richmond Hill.<sup>40</sup>





### LONG-TERM CARE

## Long-term care is an essential component of the housing mix for the most vulnerable seniors in our community.

A long-term care home is defined as permanent accommodation for individuals who need 24-hour supports and personal care via on-site supervision. Long-Term Care residents have support needs that cannot be safely met in the community through publicly funded community-based services and other supports. People who need long-term care are currently placed on a waitlist through the Local Health Integration Network's Home and Community Care.

#### Additional Suite of services which are provided in long-term care homes:

- 24-hours nursing/ personal care, medical services
- On-site supervision or monitoring
- Help with daily living
- Meals, furniture
- Housekeeping and laundry service
- Social and recreation programming
- Spiritual and religious services

#### Supply

- 28 long-term care homes in York Region in 2019
- 3,727 long-term care beds,<sup>41</sup> of these:
  - 3,620 are long stay beds (permanent accommodation for an indefinite period of time)
  - 17 short-stay and respite beds (for a predetermined period of time or for caregiver relief)
  - 32 interim beds (for patients released from hospital while they wait for permanent accommodation)
  - 48 convalescent care beds (for individuals requiring time to regain strength and endurance, usually following a hospital stay)
  - 10 veteran care beds (for residents who qualify for financial assistance based on previous service in the armed forces and income and health status)
- 14 home providers are private, for profit<sup>42</sup>
- 12 homes are operated by non-profits<sup>43</sup>
- Two homes (6.2%) are operated by York Region
- Accommodation rates for long-term care range from \$1,800 to \$2,600 per month<sup>44</sup>

### Geography

**56%** of long-term care beds are located in Vaughan, Markham, Richmond Hill and Newmarket.<sup>51</sup>

Seniors in other municipalities may need to re-locate to a different community if they require long-term care.

#### **Demand**

- 5,032 individuals were waiting for a placement in a long-term care bed in York Region in October 2019<sup>45</sup>
- Almost all waitlist applicants in York Region were waiting for a long-stay bed 98.8%, compared to a short-stay bed 1.2%<sup>46</sup>
- A total of 56.8% were waiting for basic accommodation (a room with two or more beds and a shared washroom)<sup>47</sup>
- 38.0% were waiting for private accommodation (a room with one bed and a private washroom)<sup>48</sup>
- 5.2% were waiting for semiprivate accommodation (a room with one bed and a shared washroom, or a room with 2 beds and a shared washroom)<sup>49</sup>
- Compared to the provincial average of 85 beds per 1,000 seniors 75+,
   York Region has 50 beds per 1,000 seniors 75+, which is 35 beds short of the Ministerial target<sup>50</sup>



#### LONG-TERM CARE FORECAST

## The growth in the population of seniors and the need for long-term care will outpace new beds being built.

The forecast for long-term care beds indicates the demand may never be met and other care and service options to support seniors in the community are essential.

The study assessed the future need for long-term care beds by looking at the forecast population aged 75+, existing waitlists, future supply predictions and provincial averages for the number of beds per 1,000 individuals aged 75+. With over 5,000 individuals waiting for long-term care placement today, and a total of 3,727 beds available, the forecasted gap is expected to grow into the future.

Based on this data, the gap in number of beds needed versus available: 52

- Was approximately 2000 in 2019
- Will grow to about 2,500 in 2021
- Will grow to 8,000 by 2031
- Will grow to almost 15,000 by 2041

While the unmet need until 2021 appears to be strongly concentrated in Markham, Vaughan and Richmond Hill (94.2% of unmet need in 2021), over time there will be a slight shift in geographical location of the unmet need to the smaller communities in the northern municipalities. For example, in 2041, the unmet need will decrease to 76.3% in the southern municipalities and it will increase to 23.7% in the northern municipalities.<sup>53</sup>

### **Complete Communities**

Innovative models of community planning need to be considered to ease demand and align services with housing. It is especially important for seniors with low to moderate incomes, since there are very few affordable housing options available. Complete communities may include the following:

#### Co-housing

Residents usually own their own home in a purpose built community which is clustered around shared common space such as a games room, office space and guest rooms

#### **Hub Models**

Hubs bring together services to be offered in one place, usually close to transit, such as medical care, recreation programs and community meeting space

#### Campuses of Care

Aligning a range of housing, services and support options that can include subsidized housing units, owned independent suites, some assisted living options and a long-term care home onsite allows a senior a range of affordable options in the same place as their needs change

#### Co-ownership

Co-ownership offers seniors who want to retain an equity investment the opportunity to own a portion of a shared home

#### **Home Share**

Many Home Share programs enable older people to remain independent in their own homes by finding a housemate willing to costshare or help with household tasks in exchange for rent

#### Scalable Levels of Service

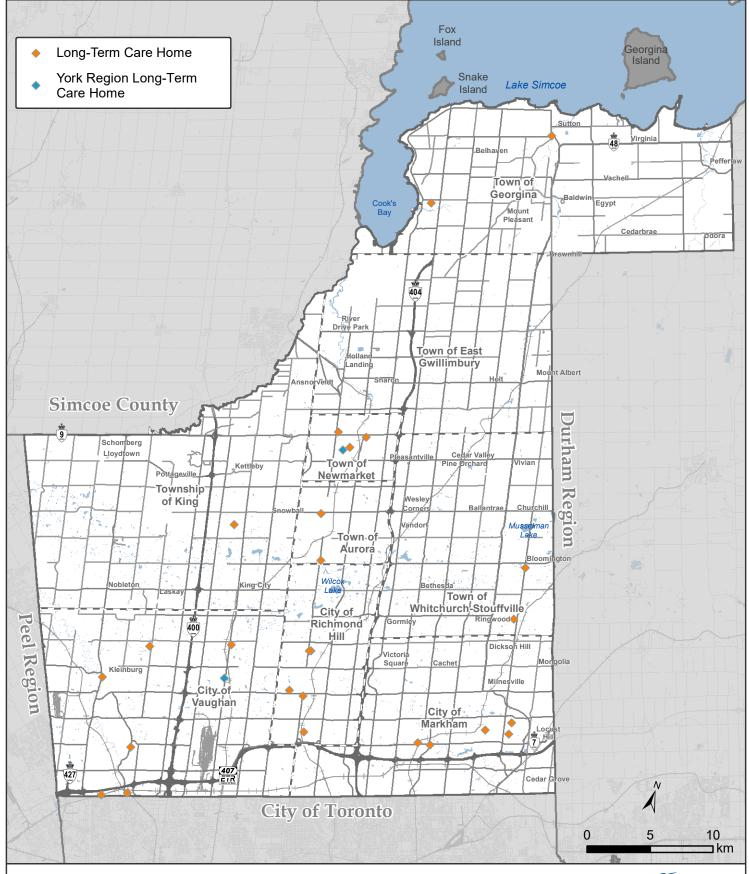
Not all seniors need the same level of supports. Housing that can include the option of add-on services can help seniors stay in their own homes for longer

#### **ENDNOTES**

- 1 Statistics Canada, 2016 Census of Population
- 2 York Region, Long Range Planning Division estimate based on 45% growth intensification scenario
- 3 Statistics Canada, 2016 Census of Population
- 4 Statistics Canada, 2016 Census of Population
- 5 Statistics Canada, 2016 Census of Population
- 6 2019 SHS Environmental Scan
- 7 2014, Ipsos-Reid survey
- 8 2016, Statistics Canada
- 9 Statistics Canada, 2016 Census
- 10 Calculated by SHS Consulting
- 11 Statistics Canada, 2016 Census of Population
- 12 Canada Mortgage and Housing Corporation,2018 Rental Market Survey
- 13 Canada Mortgage and Housing Corporation,2018 Rental Market Survey
- 14 Statistics Canada, 2016 Census of Population
- 15 Canada Mortgage and Housing Corporation,2018 Rental Market Survey
- 16 Calculated by SHS Consulting
- 17 Calculated by SHS Consulting
- 18 Canada Mortgage and Housing Corporation,2019 Rental Market Survey
- 19 Canada Mortgage and Housing Corporation,2018 Rental Market Survey
- 20 Statistics Canada, 2016 Census of Population
- 21 York Region, Housing Services Branch
- 22 York Region, Housing Services Branch
- 23 York Region, Housing Services Branch
- 24 York Region, Housing Services Branch
- 25 York Region, Housing Services Branch
- 26 York Region, Housing Services Branch
- 27 Calculated by SHS Consulting

- 28 York Region, Housing Services Branch
- 29 Statistics Canada, 2016 Census of Population
- 30 Central LHIN 2019
- Assisted living provides services to individuals whose needs cannot be met through homecare
- 32 Central LHIN 2019
- Canada Mortgage and Housing Corporation,2019 Seniors Housing Survey
- Canada Mortgage and Housing Corporation,2019 Seniors Housing Survey
- Canada Mortgage and Housing Corporation,2019 Seniors Housing Survey
- 36 Statistics Canada, 2016 Census of Population
- 37 Statistics Canada, 2017 Canadian Survey on Disabilities
- 38 Calculated by SHS Consulting
- 39 Calculated by SHS Consulting
- 40 Canada Mortgage and Housing Corporation,2019 Seniors Housing Survey
- 41 Central LHIN 2019
- 42 Central LHIN 2019
- 43 Central LHIN 2019
- 44 Province of Ontario, 2019
- 45 Central LHIN 2019
- 46 Central LHIN 2019
- 47 Central LHIN 2019
- 48 Central LHIN 2019
- 49 Central LHIN 2019
- 50 Calculated by SHS Consulting
- 51 Central LHIN 2019
- 52 Central LHIN 2019
- 53 Calculated by SHS Consulting

It should be acknowledged that since the time of the study's release, the Canadian Mortgage and Housing Corporation has updated some information that was used in the study. Upon review, the updates do not impact the bottom line of the study's analysis or conclusion. All rental supply estimates presented in this report are provided by SHS Consulting based on the 2016 Census and 2018 CMHC data. Due to differences in methodology and reporting time frames, rental supply estimates presented here may not align with estimates presented on York Region's website or earlier publications.



## **Long-Term Care Facilities**

Forecast for Long-Term Care and Seniors' Housing Implications November 5, 2020 Committee of the Whole



Produced by: The Regional Municipality of York Data, Analytics and Visualization Services, Corporate Services October 2020

Data: Queen's Printer for Ontario 2003-2020 See York.ca for disclaimer information.