

Clause 5 in Report No. 10 of Committee of the Whole was adopted, without amendment, by the Council of The Regional Municipality of York at its meeting held on June 29, 2017.

5 2016 Annual Update on SM4RT Living Integrated Waste Management Plan Implementation

Committee of the Whole recommends:

- 1. Receipt of the presentation by Laura McDowell, Director, Environmental Promotion and Protection and Lindsay Milne, Manager, Sustainable Waste Management, Environmental Services.
- 2. Adoption of the following recommendation contained in the revised report dated June 1, 2017 from the Commissioner of Environmental Services:
 - 1. The Regional Clerk circulate this report to the local municipalities and the Ministry of the Environment and Climate Change.

Report dated June 1, 2017 from the Commissioner of Environmental Services now follows:

1. Recommendation

It is recommended that:

1. The Regional Clerk circulate this report to the local municipalities and the Ministry of the Environment and Climate Change.

2. Purpose

This report provides an update on the third year of implementation of the SM4RT Living Integrated Waste Management Master Plan (SM4RT Living Plan).

2016 Annual Update on SM4RT Living

Integrated Waste Management Plan Implementation

3. Background and Previous Council Direction

SM4RT Living Plan implementation on track to complete 32 initiatives by end of 2017

The SM4RT Living Plan, approved by Council in <u>September 2013</u>, sets the direction for waste management over the next 25-40 years. York Region and its local municipal partners continue to be leaders in sustainable waste management, with a diversion rate consistently amongst the highest in Ontario for a large urban municipality. Building on this success, the SM4RT Living Plan shifts the focus to waste reduction as an innovative approach to improving the economic and environmental sustainability of the integrated waste management system. The SM4RT Living Plan supports implementation of the Regional Official Plan and its policy to develop a York Region Waste Management Master Plan based on a sustainable life-cycle approach containing comprehensive strategies to reduce, reuse, recycle, and recover all forms of waste in York Region.

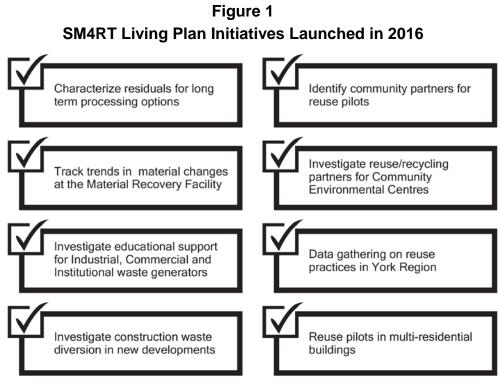
A total of 32 initiatives were identified for the first five years of the SM4RT Living Plan. By the end of 2016, the Region and its local municipal partners had launched 24 of the 32 initiatives, including pilot programs, research, policy and advocacy efforts and data collection. In 2017, the Region will launch the final eight initiatives, in advance of the five year update in 2018.

Balanced Scorecard measures progress on SM4RT Living Plan initiatives on an annual basis

As part of the SM4RT Living Plan a Balanced Scorecard (Attachment 1) was developed to help evaluate and track on overall program success and value to the community. The Balanced Scorecard has been provided annually to Council following the first year of implementation in 2015. The Balanced Scorecard includes new metrics on key elements of the waste management system, including waste generation rate, pilot program tracking and outreach efforts. The following report and Balanced Scorecard will provide highlights on activities and initiatives conducted during 2016. These include updates on previously launched initiatives as well as newly implemented initiatives.

4. Analysis and Implications

Each year, progress on SM4RT Living Plan initiatives is reported to Council. The eight initiatives launched in 2016 are presented in Figure 1.



This report provides highlights on the initiatives launched in 2016 and also provides an update on expansion of previously launched initiatives including curbside swap, textile collection, food waste reduction, zero waste schools pilot, and backyard composting.

Initiatives launched in 2016 inform plans for providing capacity to service future growth

SM4RT Living Plan initiatives launched in 2016 including tracking trends in blue box material changes and characterizing residual waste, help to inform new programs and plan for growth and future capacity. Both of these initiatives are ongoing and monitored by staff. The Annual Diversion Report, brought to Council each year in the fall also includes insight on blue box material composition. Overall trends indicate the composition of the blue box is changing with lightweight materials increasing (e.g. plastic containers) and heavier materials decreasing (e.g. newspaper). Tonnage and volume of blue box materials are monitored and used to forecast budget for processing operations and inform future capacity requirements.

Residual waste is characterized through ongoing audits. In 2016, staff administered a comprehensive audit program to monitor material composition trends in inbound blue box, green bin, and residual waste streams from single family and multi-residential sources. The audit program helps to characterize residual waste to inform decisions on long-term processing options and also covers composition of the residual stream after blue box materials are

processed. Results of these audits are used to identify opportunities for improved material capture and develop targeted public education campaigns to increase participation rates and reduce quantities of unacceptable materials.

Tracking blue box material changes and residual waste composition support advocacy efforts to ensure York Region's interests are met as the Province's Strategy for a Waste-Free Ontario is implemented in the coming years. Further information and updates on the Strategy for a Waste-Free Ontario are provided in a separate report included on this Committee of the Whole agenda.

Commercial and Institutional sector support will focus on promoting and enhancing 3Rs

In 2016, York Region and its local municipal partners collaborated on a review of commercial and institutional facilities receiving collection services from local municipalities. This process supported the development of guidelines for servicing of commercial and institutional properties approved by Council earlier in 2017. The development of guidelines has helped to identify potential pilot partners for waste reduction programming in support of the SM4RT Living Plan. In 2017, the Region and its local municipal partners will look to pilot an engagement program with businesses and residents in mixed use Business Improvement Areas.

Reuse initiatives help identify community partners

In 2016, staff researched a number of initiatives to determine optimal community partnerships that would promote and encourage reuse activities within the Region. Use of online exchange platforms such as Kijiji, Craigslist, and a more community-based platform called Bunz, were investigated. In 2017, a partnership will be explored with one or more online platforms to promote and track reuse and swapping in the Region. Staff are also investigating partnership opportunities with community-based organizations such as Newmakeit a Newmarket-based non-profit organization that offers access to technology such as 3D printers, laser cutters and woodworking tools to its members. In 2017, staff will collaborate to offer repair and repurposing workshops with Newmakeit and explore the feasibility of establishing a tool library in 2018.

Staff have engaged in discussions and are exploring reuse opportunities with other partners at the Region's Community Environmental Centres. Potential partnership opportunities include operating a tool library where residents can check-out and borrow tools rather than purchase new ones or a sharing depot where residents can borrow items such as camping supplies. In 2017, staff will continue to work towards implementing reuse partnership opportunities at the Region's Community Environmental Centres.

Survey identifies opportunities for new reuse pilots for 2017/2018

The SM4RT Living Plan identified the need to gather baseline data about how residents are engaging in reuse, repair and repurposing activities to inform program development. In 2016, a phone survey of 900 residents from across the Region was conducted to gain a better understanding of how people acquire and dispose of items such as clothing, sports equipment and other household goods through second-hand channels. Below are some examples of trends identified through the survey that will help focus efforts to increase reuse in York Region.

- Residents are more likely to participate in reuse activities as a means to dispose of items than as a means to acquire pre-owned items.
- Donation of clothing, toys and household items are among the most common methods of disposing of unwanted reusable goods.
- The majority of respondents have never acquired a used item.
- Among those who do buy used, consignment stores and yard sales were the most common methods.
- Buying and selling online was the least common method used for both acquisition and disposal of reusable items.

Survey results will help inform reuse pilots and initiatives to be further developed in 2017 and 2018.

Swap table pilot introduces new reuse option for multi-residential buildings

Swapping and sharing items increases reuse and helps reduce waste. Swapping and reuse was promoted in multi-residential buildings through a pilot program launched in 2016. Three buildings agreed to host a swapping space/event for their residents. A designated area in the building was set up for residents to leave reusable items they no longer need for others to take. Pilots ranged from one day to one month events. A follow up survey revealed resident feedback was generally positive. Some concerns about aesthetics and time required for management were raised by property managers. As the pilot expands, these concerns will be addressed through additional promotion and education materials.

Curbside swapping programs expand to new communities in 2017

Curbside swapping programs operate in several communities in York Region, offering an easily accessible way for residents to swap reusable goods. In 2016, 16 swap days were held in Newmarket, King and Georgina. The Region monitored participation in four of the events using a GoPro camera to record the number and types of items left out by participating households in a sampling of neighbourhoods (approximately 7,000 households monitored). Based on that data, participation in curbside swapping programs is estimated to be about eight per cent of single family households in the municipalities offering the program, representing about 4,000 homes.

In 2017, the Region is working with local municipalities to expand the program to three more communities, with some overlap in dates. Additional promotion such as mobile signs and social media postings will promote awareness and help track participation more efficiently. As the program expands to more communities, engagement will be tracked using social media for estimating participation. Asking residents to post items for trade using a specific hashtag and share success stories on social media allows tracking of participation and contributes to more successful outcomes for individual participants.

Textile collection pilot provides convenient reuse option in Town of Aurora

Aurora's Textile Collection pilot ran from July 2016 to January 2017, with the goal of increasing reuse and trialing different collection methods. During that time, three curbside collection events were carried out in a pilot neighbourhood of 3,000 homes, a free on-demand pick up service was offered and four collection bins were installed in the parking lots at Town of Aurora facilities. Residents in the curbside collection pilot area were invited to place textiles, both gently used and worn and torn items, in plastic bags on their doorstep on collection day. Small housewares, toys and sporting equipment were also accepted.

Textile Waste Diversion, a private waste company specializing in textiles, partnered with the Town of Aurora to provide the collection and processing for this pilot project. Textile Waste Diversion was chosen because of their ability to provide tonnage data and their focus on trying to find Canadian/US markets for material collected. Pilot results indicated the following:

- The on-demand pick up service was discontinued in order to support charitable organizations already providing this service.
- The town-owned collection bin sites experienced far less illegal dumping than is typically seen at collection bins in commercial parking lots.

- Over 500 households left items out for collection, diverting over 15 tonnes of material from disposal.
- Over the course of the pilot period, eight tonnes of material was collected from the Town of Aurora facility collection bins.
- The material collected through the pilot was sorted at a facility in Toronto, with 61 per cent suitable for resale, 35 per cent was sold for industrial rags and 4 per cent was sent for disposal.

In 2017, Aurora is expanding the collection program across the entire town and further testing collection frequencies to determine optimal collection dates. The Town is also installing collection bins in multi-residential buildings where possible. Several other local municipalities are also planning to pilot programs in 2017, including the Towns of Newmarket and Whitchurch-Stouffville.

Markham tackles textile waste with city-wide program and curbside ban

In 2016, the City of Markham initiated a textile diversion program accessible through collection bins located at municipal facilities and in multi-residential buildings. Markham's popular city-wide bin program has demonstrated good momentum as over 1,200 tonnes of textiles have been collected in less than a year. The textile bin program will be expanded to more locations in 2017. Markham has also instituted a full ban on textiles in the garbage stream starting in April 2017.

Trash Blasters school program promotes waste reduction and recycling to students, staff and parents

Schools were identified as a priority audience through public consultations and research for the SM4RT Living Plan. Although not all local municipalities provide collection services to schools, the Region does process recyclables from schools at the Waste Management Centre. Schools also represent a good opportunity to reinforce messaging about recycling, reuse and waste reduction to families. The *Trash Blasters* program provides guidance and support for participating elementary schools to reduce their waste and improve reuse and recycling efforts. It was developed in partnership with the school boards and is being piloted at two elementary schools in Newmarket, Rogers Public School and Bogart Public School, during the 2016/2017 school year. The program has been well received and plans are underway for expansion to 5-10 schools within the Region in the next school year.

Successful backyard composting program expanding to new locations in 2017

The 2015 backyard composting pilot implemented in the Town of Aurora was expanded in 2016 resulting in over 300 backyard composters given away at events in the Towns of Richmond Hill and Aurora. Recipients also received four e-newsletters with tips and advice on composting to help them overcome challenges. A survey at the end of the growing season showed strong commitment to composting; 98 per cent of respondents were using their composter and 86 per cent of respondents reported a decrease in their green bin output as a result of composting. In 2017, the program will be refined and expanded. More communities will be included (Towns of Newmarket, Whitchurch-Stouffville, Georgina and East Gwillimbury, City of Vaughan and King Township) and composters will be offered at a subsidized cost rather than for free, to ensure recipients are invested in the program's success. Program participants will continue to be offered educational resources and a follow up survey after their first season of composting.

Food waste survey indicates small increase in positive behaviours to avoid waste

The Region launched the Good Food Program in March 2015. Since then, over 10,000 residents have been engaged through outreach events across the Region and thousands more have been reached through print, online and media channels. The program's messaging focuses on behaviours that improve health and reduce food waste, including meal planning, shopping with a list, proper food storage and refrigeration and using leftovers. A number of tools are used to gauge changes in awareness and behaviour that support reaching the 2031 target of reducing food waste in the green bin by 15 per cent. Biannual phone surveys are planned to track changes in awareness and reported behaviours over time. The first follow up phone survey was conducted in December 2016. Results were quite similar to the original baseline survey done in 2014 however there was an increase in reporting of two key behaviours: more respondents reported they often plan meals ahead of time (six per cent increase) and organize their fridge/cupboards to keep track of food (seven per cent increase).

There is still work to be done in building broader awareness of the program. When asked about the Region's food waste reduction program, 23 per cent of respondents indicated some level of awareness of the Good Food Program. In 2017, York Region will continue to share program materials through social media, at events and in the media. Engagement in social media posts and website traffic patterns help to identify messaging and tactics that most effectively engage residents. For instance, in 2016 social media posts with holiday cooking tips and local food themes appeared to drive more website traffic. Radio advertising also consistently generated web traffic. Hands-on cooking workshops were very well attended. As well, practical, tangible tools

developed to assist residents with better planning, shopping, portioning and food storage skills, distributed at events have been very well received by the public. These tools will help prompt and promote behaviour change needed to reduce food waste over the long term.

Food waste issue gaining traction with other Ontario municipalities

York Region continues to work with municipalities and other organizations to advance food waste reduction across the Province. The Ontario Food Collaborative (the Collaborative), established by York Region, is working to develop common messages for food waste reduction and healthy eating promotions undertaken by its members. Peel Region launched a food waste reduction program in 2016 that promotes messaging consistent with the Good Food Program. Members of the Collaborative are also working together on a common framework for measuring food waste in the curbside waste streams so that data can be compared across jurisdictions. The Collaborative continues to grow and recruit new members to expand its influence. Members are now participating in consultations with the Ministry of the Environment and Climate Change to ensure food waste reduction is a key focus of the Province's Organics Action Plan.

Very dry growing season causes dip in Regional Waste Generation Rate in 2016

Table 1 shows the Regional waste generation rate by stream for 2015 and 2016. It is encouraging to note the decline in all four curbside collected streams and the overall decrease in waste generation rate from 313 kg/capita in 2015 down to 303 kg/capita in 2016.

Regional Waste Generation Rate (kg/capita)*					
Waste Stream	2015	2016			
Garbage	97	96			
Blue Box	73	70			
Green Bin	83	82			
Yard Waste	38	31			
Other	7	7			
Small business depot users	15	17			
Total	313	303			

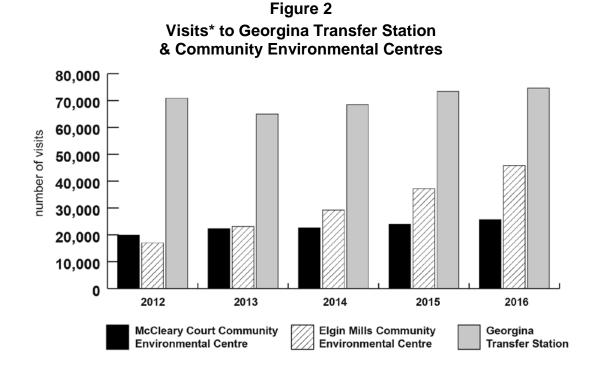
Table 1
Regional Waste Generation Rate (kg/capita)*

*Based on total population estimates from York Region Planning.

The majority of the decrease in waste generation is attributed to a significant decrease in yard waste in 2016, due to a very dry growing season. Yard waste is quite variable; a good growing season in 2017 may result in an increase in annual yard waste generation next year. Removing yard waste from the calculation, the Region sees a slight decline of the waste generation rate from 275 kg/capita in 2015 to 272 kg/capita in 2016. Blue box tonnages also declined as the trend towards light-weighting in packaging continues. A slight decrease in garbage and green bin generation was also observed in 2016, an encouraging result given the Region's focus on waste reduction in these two streams.

More residents taking advantage of the Region's waste depot diversion programs

In 2016, there was a minor increase in depot materials collected such as electronic waste, scrap metal and household hazardous wastes at the Region's depots. This correlates with the number of visitors using the Region's waste depot diversion and disposal programs. As shown in Figure 2, the number of visits to the Georgina Transfer Station and both Community Environmental Centres continues to increase. Depot participation from small business users also increased, particularly at the Elgin Mills Community Environmental Centre. This is likely due to the reduction in hours servicing small businesses at Miller Waste System's private transfer station in the City of Markham. The Georgina Transfer Station continues to experience an increase in business waste as well due to the lack of private transfer stations in the northern municipalities.



*Number of visits are estimated based on paid transactions

Waste generation rates dropped in 2016 in all local municipalities

In 2016, a decrease in waste generation was observed across all local municipalities. It is important to note that fluctuations from year to year may not be indicative of an overall trend. An analysis, based on five years of data will be completed in 2019 to provide more insight on trends in waste generation. However, the 2016 data is generally consistent with 2015 data with lower generation rates seen in those municipalities with higher concentrations of high density housing. Table 2 shows the residential waste generation rates by local municipality.

Residential Waste Generation Rate by municipality (kg/capita)							
Municipality	2015	2016	Percentage change				
Town of Aurora	349	331	-5.2%				
Town of East Gwillimbury	343	327	-4.7%				
Town of Georgina	334	330	-1.2%				
King Township	349	326	-6.6%				
City of Markham	266	254	-4.5%				
Town of Newmarket	325	308	-5.2%				
Town of Richmond Hill	311	306	-1.6%				
City of Vaughan	292	279	-4.5%				
Town of Whitchurch-Stouffville	324	309	-4.6%				

Table 2

The Cities of Markham and Vaughan continue to lead the way with the lowest overall waste generation rates

One factor that may be influencing their lower rates is the concentration of multiresidential housing in these communities. These higher-density housing types may have lower waste generation due to limited storage, smaller living space and outdoor areas. Residents in more urban areas also have access to a wider range of private reuse and disposal facilities therefore some of their waste may be managed outside the Regional system through private transfer stations and programs. Markham's clear bag policy for garbage may also be a factor in their lower waste generation rates as curbside bans on heavier materials such as grass clippings and electronics are more easily enforced.

King Township experienced the biggest drop in waste generation rate with decreases in several streams

Although there can be many variables that may have contributed to King's overall decreased waste generation rate, the drop in yard waste generation is one factor. King Township also experienced one of the highest population growth rates of all the local municipalities in 2016. Population estimates reflect annual new home completions but occupancy is often staggered throughout the year. This lag may impact the amount of waste generated by new residents as those moving in early in the year contribute more waste to the system than those moving in later.

Georgina captured more material in the blue box and green bin programs and reduced their residential waste generation rate

The Town of Georgina experienced a decrease in their residential waste generation rate. Increases in curbside blue box and green bin materials as well as an increase in residential divertable material collected at the Georgina Transfer Station were offset by a larger decrease in the garbage and yard waste generation. These changes resulted in an overall decline of the waste generation rate in Georgina.

SM4RT Living Plan supports strategic objectives of 2015 to 2019 Strategic Plan and Vision 2051

Staff identified linkages and common deliverables between the SM4RT Living Plan and the Vision 2051 living sustainably goal through waste reduction and prevention. Waste reduction supports the 2015 to 2019 Strategic Plan objective "Optimizing critical infrastructure systems capacity."

5. Financial Considerations

Funds for SM4RT Living Plan implementation activities are included in the 2017 budget for waste management.

Collaborative delivery of programs promotes efficient use of resources

The collaborative model used to deliver pilots and expand programs across the Region makes efficient use of resources. The curbside swap program is delivered as a partnership between the Region and local municipalities; The Region provides promotional resources to be shared amongst local partners as well as staff support for monitoring. Local partners leverage their communication channels and connections with the community to spread the word amongst residents. Lessons learned can be shared between local municipalities to help

bring new communities on board with programs and initiatives. This model keeps the cost of running pilots low. In 2016, the Region invested \$150,000 into SM4RT Living Plan pilots.

Full cost accounting study will inform advocacy on transition to new extended producer programs

In 2016, a full cost accounting study was launched to help prepare the Region and local municipalities for changes in the waste management system that may result from the recently proclaimed *Waste-Free Ontario Act, 2016*. Data collection for the study is now complete and analysis is underway. An update on the *Waste-Free Ontario Act, 2016* and full cost accounting study will be brought to Council in the fall. Each participating municipality will also receive a summary of their own costs and performance indicators to help inform decision-making. The template used to gather and analyse data for this study is also being shared with other municipalities through the Continuous Improvement Fund. The knowledge sharing will help other municipalities complete their own studies and support municipal advocacy efforts for full cost recovery from stewards as the new extended producer responsibility programs and regulations are developed by the province.

6. Local Municipal Impact

Expansion of pilots into full programs across the Region is crucial to success of SM4RT Living Plan. Full roll out of initiatives such as textile diversion and backyard composting at a Region-wide scale is needed to make progress towards long-term reduction targets.

The Town of Aurora has been very active in piloting new programs, including textile collection, backyard composting in 2016, and textile, battery and waste electronics collection in multi-residential buildings in 2017. City of Markham has already implemented many of these programs and have shared their experiences with other municipalities. Other local municipalities are now implementing some of these programs in their communities. In 2017, textile collection is expanding into Whitchurch-Stouffville with several other municipalities considering it for 2017 or 2018 including Newmarket, King, Vaughan and East Gwillimbury. Curbside swapping was led by Newmarket, King and Georgina and now has expanded into Aurora, Whitchurch-Stouffville and Vaughan for 2017. The Town of Richmond Hill also coordinates and hosts a well-attended garage sale event where residents can swap and sell used items.

7. Conclusion

Good momentum demonstrated in 2016 as waste generation rates decline

In 2016, the Region and local municipal partners continued to grow and expand SM4RT Living Plan initiatives in order to progress towards long-term reuse and reduction targets. It is encouraging to see a decline in waste generation rates across all local municipalities as new initiatives were added during the third year of the SM4RT Living Plan implementation. Focused efforts on multi-residential reuse pilots, textile collection and backyard composting are showing promising results and opportunities for expansion across the Region. Local municipal efforts and support with implementing the Plan's initiatives are vital to sustain momentum and achieve long-term success.

Final eight initiatives identified in the SM4RT Living Plan to be launched in 2017 with support from local municipal partners

In 2017, the final eight initiatives will be launched achieving the SM4RT Living Plan's commitment of implementing 32 initiatives in the first five years of the Plan. Focus will shift to building momentum through expansion of successful pilots. Local municipal partners play a vital role in the success of the SM4RT Living Plan through their support for programs such as textile collection, swapping, and backyard composting in their communities.

Staff reviewing progress of initial five-year period of SM4RT Living Plan to update the Plan for Council in early 2019

In 2018, the Region and local municipalities will undertake a planned five-year review and update to the SM4RT Living Plan. The update will review progress to date, identify actions over the next five-year period and update targets and projections based on current data and experience over the past five years. A report on the outcomes of the update will be shared with Council in early 2019.

For more information on this report, please contact Laura McDowell, Director, Environmental Protection and Promotion at 1-877-464-9675 ext.75077.

The Senior Management Group has reviewed this report.

June 1, 2017

Attachment

77648445

Accessible formats or communication supports are available upon request or communication supports are available upon request

Attachment 1

SM4RT Living Plan

IS YOU ေလ့လာ

Balanced Scorecard | 2016



The Regional Municipality of York *SM4RT Living Plan* identifies more than 60 initiatives that set the stage for waste management in your community over the next 25 to 40 years. Starting with 32 of these initiatives in the first five years, we will focus on the 4Rs: reduce, reuse, recycle and recover.



Contents

In 2016 eight new initiatives were launched, with a focus on reuse program development. Work also continued on food waste reduction, composting and multi-residential pilots introduced in 2014 and 2015.

Waste Management Performance	. 05
Backyard Composting Program	.06
Textile Collection Pilot	.08
Curbside Swapping	.09
Reuse Activity Survey	. 10
Multi-residential Programs	. 12
Good Food Program	. 14
Community Engagement	. 16
SM4RT Living Pilot Program Expansion	17
Where We Are Today	18
What's New for 2017	19



What is the Waste Generation Rate?

Waste generation rate (kg/capita) tracks progress towards the *SM4RT Living Plan* waste reduction target. The rate includes all streams of curbside residential waste as well as material from schools, municipal facilities and residential and small business visitors to the Depots/Community Environmental Centres. Differences among municipalities may reflect the influence of housing types, seasonal population, and access to private waste facilities.

Waste Management Performance





	Ŵ	3	P	P	*	SUBTOTAL		TOTAL
Town of Aurora	121	83	78	43	6	331	11	342
Town of East Gwillimbury	115	77	75	51	9	327	63	390
Town of Georgina	134	82	74	33	7	330	137	467
Township of King	108	86	83	45	4	326	5	331
City of Markham	64	68	88	28	6	254	8	262
Town of Newmarket	106	77	74	43	8	308	23	331
Town of Richmond Hill	118	71	77	30	10	306	15	321
City of Vaughan	99	65	81	27	7	279	5	284
Town of Whitchurch-Stouffville	113	74	84	32	6	309	12	321

Backyard Composting Program

In 2015, the Town of Aurora partnered with York Region to run a backyard composting pilot where 20 participants were provided with a free composter in exchange for their participation in composting.

The pilot was in support of the SM4RT Living Plan's Food Waste Reduction Strategy, a Region-wide initiative with the goal of reducing food waste by 15 per cent by 2031.

In 2016, the Backyard Composting Program expanded in the Town of Aurora and the Town of Richmond Hill to help residents learn the benefits of composting. Eighteen per cent of participants completed a follow-up survey to share their experiences.

340

98%



said they were using the backyard composter regularly and plan to continue composting

composters were distributed to residents in 2016

of respondents agreed they put out less material in the green bin



In 2017, the Region will continue collaborating with local municipal partners to sell backyard composters at select community events and online through york.ca

Where should I place my composter?

Several factors should be considered when picking a spot to place a composter. **Easy access:** pick a location that is easy to get to, even in the winter. You need enough space around the bin to allow for turning the pile and harvesting the finished compost.

Drainage: compost piles can smell if they become too wet, so good drainage is important. If your soil does not drain well, line the bottom of your bin with sticks or gravel to allow the pile to drain after a rainfall.

Sunlight: partial shade is best. A sunny location will thaw out the compost early in the spring but too much sun can also dry out the compost in the heat of the summer.

> Wind: avoid a northern exposure to protect your composter from harsh winter winds that will cause heat loss.

Backyard Composting Program participants received tips such as these for support throughout the growing season.

Textile Collection

" I am pleased that our residents were able to divert a significant amount of waste with just one collection. Textile waste collection is an eco-friendly option that allows residents to turn their waste into a valuable resource."

> - Geoffrey Dawe Mayor, Town of Aurora

In 2016, the City of Markham initiated a city-wide textile diversion program accessible through collection bins located at municipal facilities and in multi-residential buildings.

over 1,200 tonnes

of textiles have been collected in less than a year.

More locations will be added in 2017. Markham has also instituted a full ban on textiles in the garbage stream starting in April 2017.



In 2016, the Town of Aurora collaborated on a pilot that offered quarterly collection of textiles and household goods to 3,000 homes. Four donation bins were also installed in the parking lots of Town of Aurora community buildings. In 2017, the Town of Aurora is expanding the program to provide collection to all single family homes. Expansion to include multi-residential households is also planned.



23 total tonnes of material collected during pilot

61% reused

15

28

KG

35% repurposed

4% sent to landfill

DOOR-TO-DOOR **COLLECTION EVENTS**

collected through door-to-door collection tonnes

513 households participated

> average textiles and household goods collected from participating households

DONATION BINS

tonnes

of materials collected from four donation bins during six month pilot

Curbside Swapping

186

At curbside swap events, residents place reusable items they no longer need at the curb for pick-up by other residents.

In 2016, 16 swap days were held in Newmarket, King and Georgina. The Region monitored a sampling of neighbourhoods during four of the events to estimate overall participation.



4,000 estimated number of households participating in swap events



Social media is a low cost way to spread the word about curbside swap days. In 2016, the Town of Newmarket used Facebook and Twitter to promote their final curbside swap day of the year. More social media promotion is planned for 2017 events.

63

interested attended shared 0 Home & Moments Ó Have an account? Log in + arch Twitte FOLLOW 🛌 Town of Newmarket 🥥 LISTS . Follow 10.8K 8.218 1.670 Town of Newmarket @ @TownofNewmarket · 25 Oct 2016 #Newmarket's Curbside Giveaway Day is Oct. 29. Place items marked 'FREE' at the curb for 7 am and take back remaining items by 5 pm. Curbside

102

Reuse Activity Survey

A phone survey asked 900 York Region residents about potential barriers to buying, selling and swapping. Questions explored what types of items were exchanged and how. The results will help inform development of reuse pilot programs and communications in 2017 and beyond.





Reuse Activity Survey





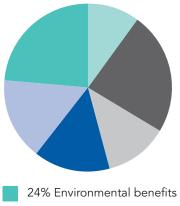


Multi-residential Programs

"Upon moving in, I placed many reusable items on the table provided in the "garbage" room. Swap and Share is a wonderful initiative for all residents."

- Swap Table User

What did you like best about the swap table?



- 23% Convenient
- 16% Helping others
- 15% Finding new things
- 12% Free
- 10% Economic benefits

York Region is forecasted to more than double (169 per cent increase) in the number of multi-residential households over the next 25 years (2016–2041). More programming targeting this sector is needed to drive waste reduction and diversion. The Region and its local municipal partners have been piloting a variety of new programs to promote reuse and increase participation in diversion programs in multi-residential buildings.

Swap Events

The Region piloted swap events ranging from one day to one month at three multi-residential buildings. A table was set up in each building and residents were encouraged to put out reusable items they no longer needed for their neighbours to take home. Participation was monitored by Region staff and a follow-up survey tracked resident satisfaction.

Over **450 items** were exchanged and over **270 kg** of waste was diverted from landfill.

In a follow-up survey, **97** per cent of respondents were satisfied with the initiative.





Multi-residential Programs

Community clean up days with Housing York

In 2016, Environmental Services partnered with Housing York to host community clean up days at five Housing York properties. Residents were encouraged to clean out garages, basements and closets and divert reusable and recyclable material into bins provided on the cleanup day. Items collected consisted of:

683KG waste electronics **431**KG reusable items such as clothes and housewares 20KG batteries

Multi-residential Audits

In 2016, York Region collaborated with local municipalities to audit 20 multi-residential buildings in Aurora (5), Newmarket (5) and Vaughan (10). The buildings represent a variety of sizes, demographics, recycling and garbage collection methods.

> The amount of recyclables placed in the recycling stream divided by the total amount of recyclables found in all waste streams.

40% Average Recyclable Capture Rate



19% Average Recyclable Contamination Rate

The percentage of non-recyclable material found in the recycling.

Promotion and Education

New educational posters and stickers were developed in partnership with the local towns and cities. York Region and local municipal staff distributed the new material to buildings in participating municipalities.

> 233 interactions with multi-residential building residents


160 site visits completed

1,147 posters and stickers delivered to

> 61 buildings, encompassing

> > **4,607** units

Good Food Program





Community Engagement



Local towns and cities share waste information with residents through a variety of channels. Depending on their available resources and the preferences of the community, some municipalities focus on social media or use an app to share reminders and tips with residents. Others may distribute information at local events and/or provide presentations to schools or other organizations.

Municipality			f 🗾 🔘
Town of Aurora	7	1	55
Town of East Gwillimbury	1	0	21
Town of Georgina	12	0	45
Township of King	0	0	3
City of Markham	34	54	30
Town of Newmarket	4	1	170
Town of Richmond Hill	11	31	75
City of Vaughan	9	9	317
Town of Whitchurch-Stouffville	6	0	11
828		Ŧ	y (0)
community	umber of presentations completed in schools/ ther settings related to waste management		Twitter Instagram

SM4RT Living Pilot Program Expansion

Local municipal partners play a vital role in the success of the SM4RT Living Plan through their support for pilot programs such as textile collection, swapping, backyard composting and other initiatives in their communities.

On-going Initiatives (2014-2016)			NEW in 2017							
Municipality		÷ +		- <u>•</u>	6		Ťù	1		•
Town of Aurora	•	•	•		•	•	•	•		•
Town of East Gwillimbury	•				•		•	•		
Town of Georgina	•				•	•	•	•		•
Township of King	•				•	•	•	•		•
City of Markham		•		•	•	•	•	•	•	
Town of Newmarket	•		•		•	•	•	•	•	•
Town of Richmond Hill	•		•	•	•	•	•			•
City of Vaughan	•		•	•	•	•	•	•		•
Town of Whitchurch-Stouffville	•				•	•	•	•		•



Backyard Composting program



Development Standards



Good Food Promotion



Batteries/E-waste in multi-residential buildings



Composting demonstration sites



Public Space Recycling



Textile bins, events and/or door-to-door collection





Swap events

Where We Are Today

2016 Initiatives

Status

Reduce	
NEW! Investigate opportunities to offer educational support for Industrial, Commercial and Institutional waste generators	\checkmark
Continue to implement Good Food program and track food waste generation rates	C
Reuse	
NEW! Baseline data gathering on reuse practices in York Region	
NEW! Investigate feasibility of reuse pilots in multi-residential buildings	\checkmark
NEW! Identify partners for reuse pilot projects in the community	C
Textile collection pilots in Aurora and Markham	C
Recycle	
NEW! Investigate reuse/recycling partners for Community Environmental Centres (CEC)	C
NEW! Track trends in material changes at the Material Recovery Transfer Facility	Ċ
NEW! Investigate options to increase construction waste diversion in new developments	\checkmark
Zero Waste Schools pilot in N6 schools	
Advocate on municipal position for new waste management programming and legislation	C
Continue evaluation of long-term Source Separated Organics processing options	
Recover	
NEW! Characterization of residuals to support planning for long-term processing options	\bigcirc
Other	
Complete Full Cost Accounting study	→

What's New for 2017

Planned Initiatives

Reduce

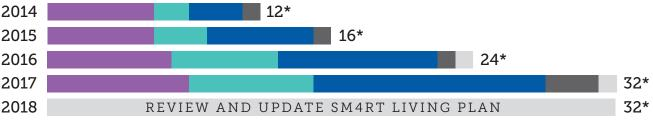
Explore approaches to reducing waste at York Region facilities

Reuse Promote online swapping platform to increase reuse Reuse events with community partners Assess feasibility of tool sharing library in York Region Recycle Assess feasibility of model multi-residential bylaw Diversion pilots in multi-residential buildings Establish performance indicators for Depots/CECs

Recover

Assess long-term capacity needs for residual waste

Implementation Progress



*Number of initiatives underway









For more information about this document please contact: Environmental Promotion and Protection, Environmental Services Department Access York: 1-866-665-6752 | eDocs Reference No. 7340339















2016 SM4RT Living Plan and Waste-Free Ontario Act update

Presentation to Committee of the Whole

Lindsay Milne and Laura McDowell June 15, 2017



Agenda

- New initiatives
- Food Waste Reduction
- Reuse initiatives
- Trash Blasters
- Waste Generation Rate
- SM4RT Living Plan progress
- Update on Waste Free Ontario Act



SM4RT Living Plan launched **EIGHT** new initiatives in 2016



1. Investigate opportunities to offer educational support for Industrial Commercial Institutional waste generators



- 2. Baseline data gathering on reuse practices
- 3. Investigate feasibility of reuse pilots in multiresidential buildings
- 4. Identify partners for reuse pilots projects in the community



- 5. Investigate reuse/recycling partners at CECs/depots
- 6. Track trends in material changes at Waste Management Centre
- 7. Investigate options to increase construction waste diversion



8. Characterization of residuals to support planning for long-term processing

Survey shows residents taking action to reduce food waste

said reducing **86%** said reducing leftover/unused food is importar food is important

6 % rated it very important 6 ~ an increase from 2013

7% respondents who reorganize their fridge to keep track of their food



in meal planning



23% of respondents had awareness of the Good **Food Program**

Swapping programs are a cost-effective way to promote reuse



Estimated 4,000 households participated

Three municipalities involved

1.6 average number of items placed out by each participating household

Multi-Residential Swapping



Three events hosted

Around 450 items swapped

97% of surveyed residents were satisfied with the event

Textile programs popular with residents

23 tonnes of material collected in Aurora's 6 month, 3000 home pilot program



Textiles collected included worn and torn items for repurposing:

- 61% reused
- 35% repurposed to rag market
- 4% disposed



Trash Blasters school program promotes waste reduction and recycling

Trash blasters includes:



In-school presentation, waste audit and waste reduction plan



Tools to support taking action to reduce, reuse and recycle



Piloted two schools in 2016/2017 to reduce waste and contamination



Pre-program audit identified over 80% of garbage was divertible material



Post-program audit in these two schools show:

- 20 40% reduction in waste
- 16 26% increase in waste diversion



Planned expansion to 6 schools in 2017/2018

Waste Generation Rate shows small decline in 2016

York Region Waste Generation Rate (kg/capita)

	Garbage	Recycling	Organics	Yard Waste	a a ka la las a ta	Small business users at Depots/CEC's				
YEAR	Ŵ	6	2	2	*	SUBTOTAL		TOTAL		
2015	97	73	83	38	7	298	15	313		
2016	96	70	82	31	7	286	17	303		
	-1	-3	-1	-7	0	-12	+2	-10		



2031 target total waste 289 kg per capita

Per capita rate based on total population

Waste Generation Rates (kg/capita) Tableau (Video)

Name Selected Stream: TOTAL RESIDENTIAL WASTE TOTAL RESIDENTIAL WASTE Aurora R Georgina East Gwillimbury King Whitchurch-Stouffville Newmarket **Richmond Hill** Vaughan Markham 0 50 100 150 200 250 300 350 Value F Legend 2016 2015 OpenStreetMap contrib.

Local municipalities help expand SM4RT Living Plan initiatives

On-going Initiatives (2014-2016)				NEW in 2017						
Municipality	A	Î	42		ĕ		Ť.	11	-	۲
Town of Aurora	•	•	•		•	•	•	•		•
Town of East Gwillimbury	•				•		•	•		
Town of Georgina	•				•	•	•			•
Township of King					•	•				•
City of Markham		•			•			•	•	
Town of Newmarket			•		•	•	•		•	
Town of Richmond Hill	•		•	•	•	•	•			•
City of Vaughan			•		•	•	•			
Town of Whitchurch-Stouffville	•				•	•	•			•



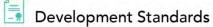
Backyard Composting program



Batteries/E-waste in multi-residential buildings



Composting demonstration sites



Good Food Promotion

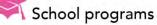
Good



Multi-residential outreach

Public Space Recycling

 Textile bins, events and/or door-to-door collection





Swap events

Municipal blue box program transition to full producer responsibility shifts \$130 million per year to producers



Waste Diversion Transition Act

Municipal Blue Box Program Current State

- Continue to operate Blue Box program as required
- Negotiate annually <50%
- Minister can raise 50% during transition

Resource Recovery & Circular Economy Act Full Producer Responsibility Future State

- Producers manage blue box collection and processing
- New standard level of service, regulations, targets, etc.

Municipal Waste Technical Group created to develop strategic policy and technical guidance

Municipalities required to provide blue box collection and processing



Municipalities:

Are currently required to provide blue box collection and processing (O.Reg 101/94)

Need to manage contracts that may be set to expire prior to transition

With limited options, municipalities had to tender new contracts despite uncertainty with legislation.

Many municipalities such as Peel Region, Halton Region and Region of Waterloo have recently entered into long term contracts

Advocacy efforts will focus on continued seamless service delivery

Possible scenarios demonstrating how transition might be implemented:

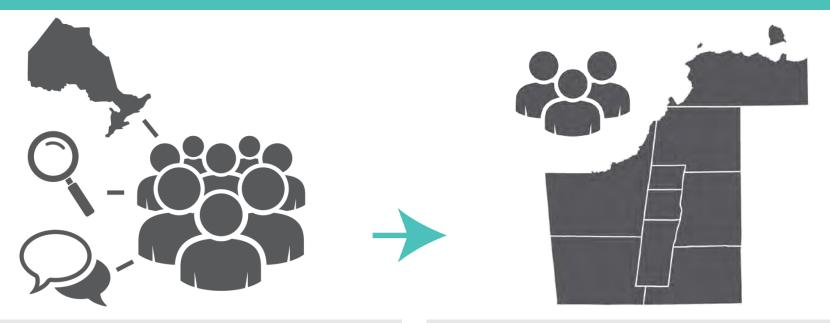
Municipality does not transition until current contract expires

Municipality exits current contract and enters into new contract with Producers

Municipality ceases to provide blue box collection and blue box program is delivered by Producers

Municipalities would weigh available options and determine best strategy moving forward

Communication with municipal partners on Waste-Free Ontario Act



Municipal Waste Technical Group communicate regularly with Ontario municipalities Region staff share information with municipal staff and obtain feedback

Staff will continue to engage municipal partners and update Council regarding transitioning to full producer responsibility