

**Presentation to Council** 

Bill Hughes

February 26, 2015



### Council / Committee Review Process

Council January 22, 2015



Committee of the Whole (1)

February 12, 2015

York Regional Police
Transportation Services
Community & Health
Services

Committee of the Whole (2)

February 19, 2015

Environmental Services
Corporate Management
Conservation Authorities
Fiscal Strategy (reserves and debt management)
YRRTC
Budget Reduction Options



Council February 26, 2015

### The proposed budget at a glance

Proposed tax increase

2015	2016	2017	2018
2.97%	2.85%	2.69%	2.35%

**Operating Budget for 2015** 

\$1.9B

Capital Budget for 2015

\$826M

Ten-Year Capital Plan

\$5.8B

Capital plan compliant with the Province's Annual Repayment Limit regulation



### A multi-year operating budget

2015 - 2018 Operating Budget	2015 \$ Million	2016 \$ Million	2017 \$ Million	2018 \$ Million
Gross Expenditures	1,886	1,972	2,052	2,126
Non-Tax Revenue	948	989	1,025	1,057
Net Expenditures	938	983	1,027	1,069
Assessment Growth* (%)	2.16	1.99	1.89	1.82
Proposed Tax Levy Increase (%)	2.97	2.85	2.69	2.35

<sup>\*</sup>Assessment growth reflects change in taxing capacity

### Key features of the budget

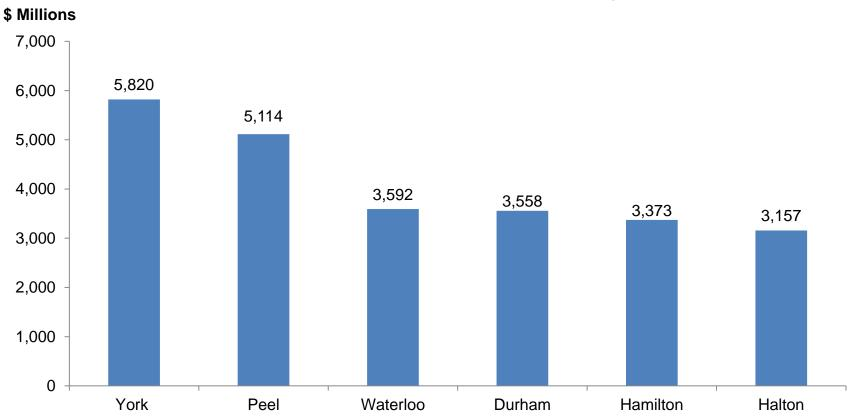
- Multi-year budget
- Selected improvements to service levels
- Robust capital plan
- Savings for future capital asset replacement
- Improved fiscal strategy to reduce future debt levels and protect the credit rating

### New initiatives included in the budget

- 129 new police officers and 51 police civilian staff over the next four years to respond to population growth, as well as implementation of a new part-time Cadet program
- Continued implementation of the Emergency Medical Services 10-year Resources and Facilities Master Plan, including the addition of 95 new EMS staff
- Responding to an increased need for mental health programs and services, including effective crisis intervention, intensive case management and wrap-around supports to those living with mental illness
- Opening of a state-of-the-art transit operations, maintenance and storage facility in 2015
- Continued implementation of the vivaNext bus rapid transit services on the new rapidways
- □ Funding for the Regional contribution to a new university in Markham
- □ The construction of 126 new lane kilometers of roads (including urbanization of existing rural roads).
- Continued implementation of the Fiscal Strategy to lower peak debt to \$2.9 billion in 2017 and eliminate tax levy debt

# York's ten-year capital plan is largest among comparable municipalities

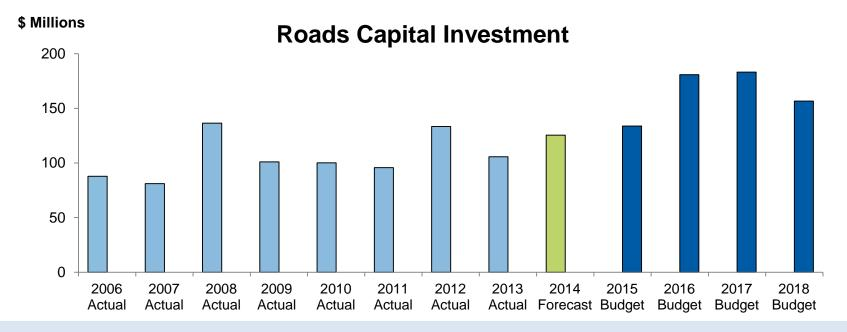
#### Ten-Year Capital Plans for York and other Regions



Figures reflect Ten-Year Capital Plans proposed in 2015, except Halton which is the 2015 approved Ten-Year Capital Plan, and Durham, which is the 2014 approved Ten-Year Plan

# Major capital investments in transportation infrastructure

The capital plan includes record levels of roads investment over the next four years, responding to the need to address congestion

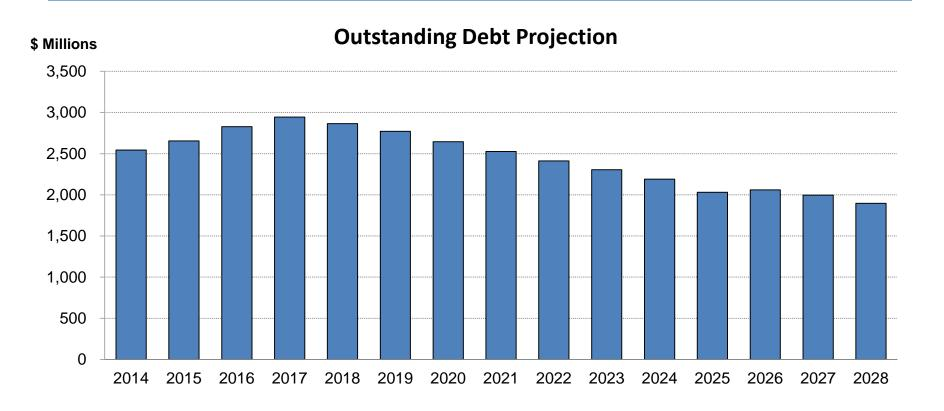


The federal, provincial and regional governments will invest \$1.9 billion in transit between 2015 and 2019

# Top 10 capital projects by Capital Spending Authority

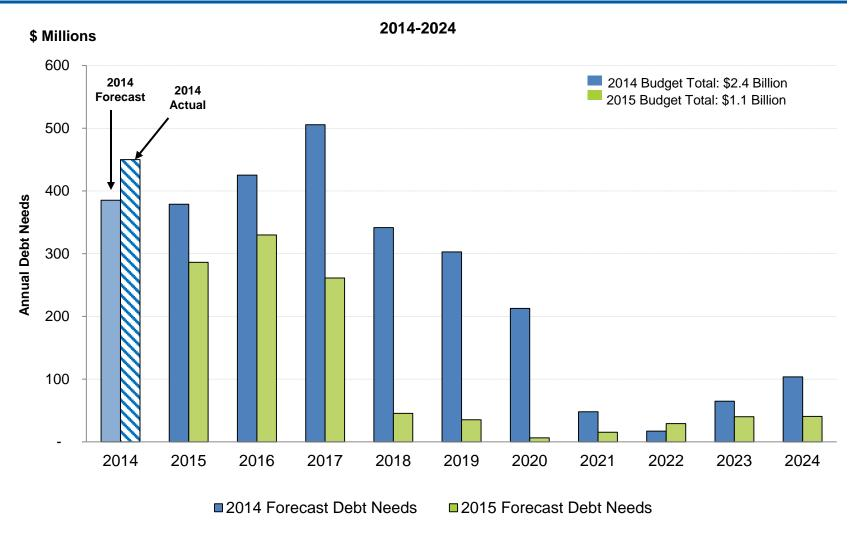
Projects	Proposed 2015 CSA (\$ Millions)
Spadina Subway Extension	408
Duffin Creek Incinerator 1 & 2 Rehabilitation	170
Duffin Creek Stage 1 & 2 Upgrades	149
Peel Water Supply Cost-Shared Work	112
Bus Rapid Transit (BRT) Facilities and Terminals	79
Upper York Sewage Solutions	76
York Durham Sewage System (YDSS) Southeast Collector	67
Toronto Water Supply Cost-Shared Work	65
West Vaughan Sewage Servicing	59
Southeast Collector Rehabilitation Primary System	55

### Fiscal strategy lowers debt levels



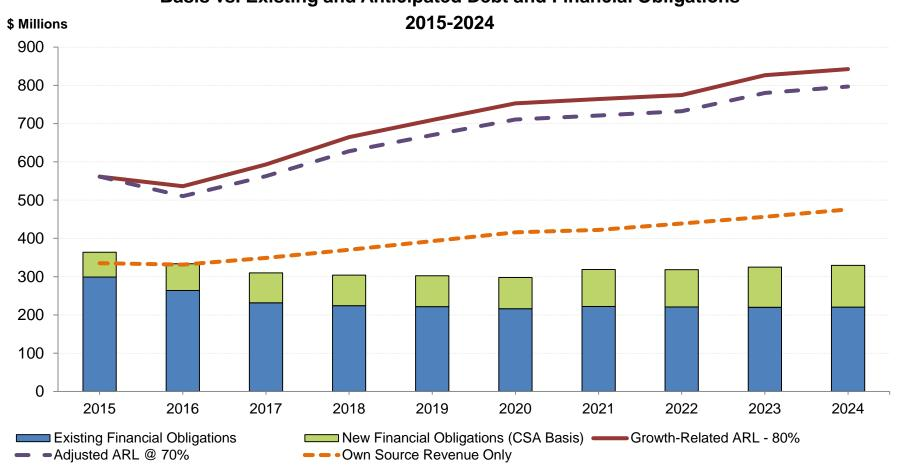
The fiscal strategy will lower the peak level of debt to \$2.9 billion

## 2015 Debt Management Plan shows lower requirements over the next 10 years

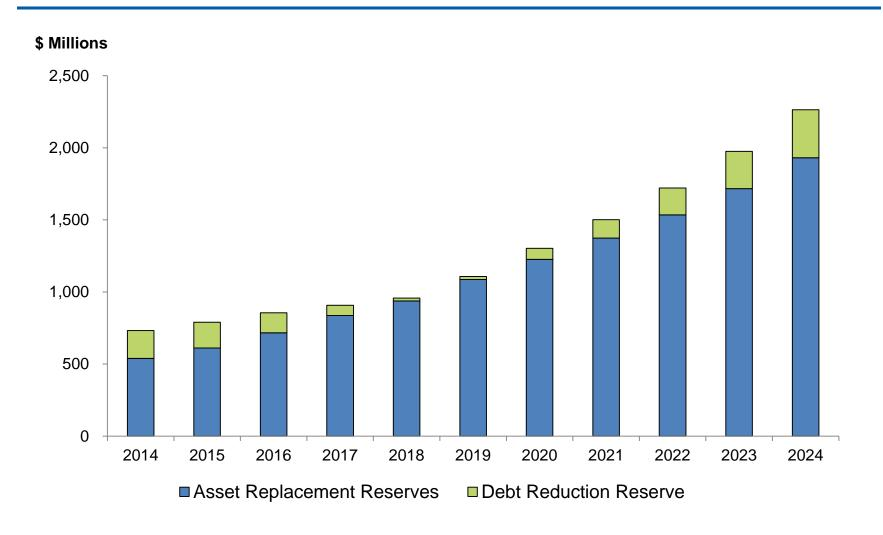


# The Region is well within its Annual Repayment Limit (ARL)

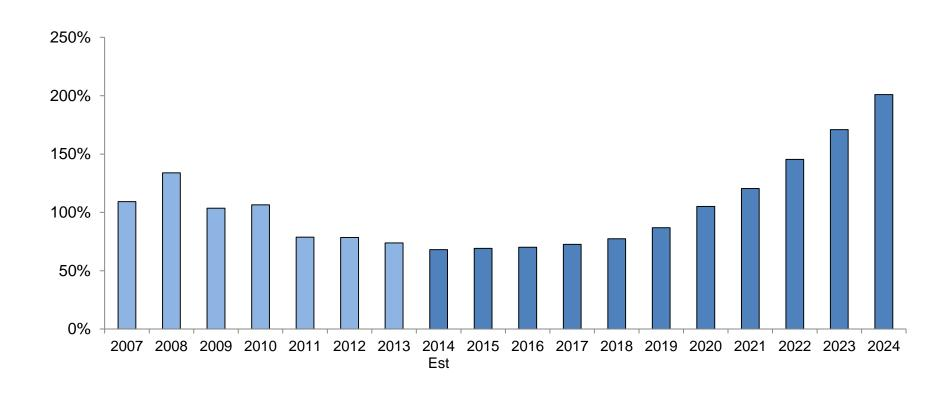
Growth-Related Annual Debt Repayment Limit – Capital Spending Authority Basis vs. Existing and Anticipated Debt and Financial Obligations



# Fiscal strategy-related reserves will grow strongly



# Reserve-to-debt ratio will improve despite budget reductions



The reserve to debt ratio is declining, but is forecast to increase in 2015 and exceed 100% by 2020

### Summary of the budget

- A multi-year budget to align with the term of Council
- Investments to maintain service levels and provide selected enhancements
- A robust capital plan that better aligns the timing of projects with expected growth
- Dramatically less new debt and markedly lower peak debt levels
- No new tax levy debt whatsoever in next ten years
- Rapidly increasing reserve balances
- Improved budget book format and structure
- □ Proposed tax increases of 2.97%, 2.85%, 2.69% and 2.35%

### Tax impact on homeowner

The average assessed value of a residential property in the Region is \$515,000. A tax levy increase of 2.97 percent in 2015 equates to \$64 per household, on average.

